

Uffizi Activity Bag

Social narrative



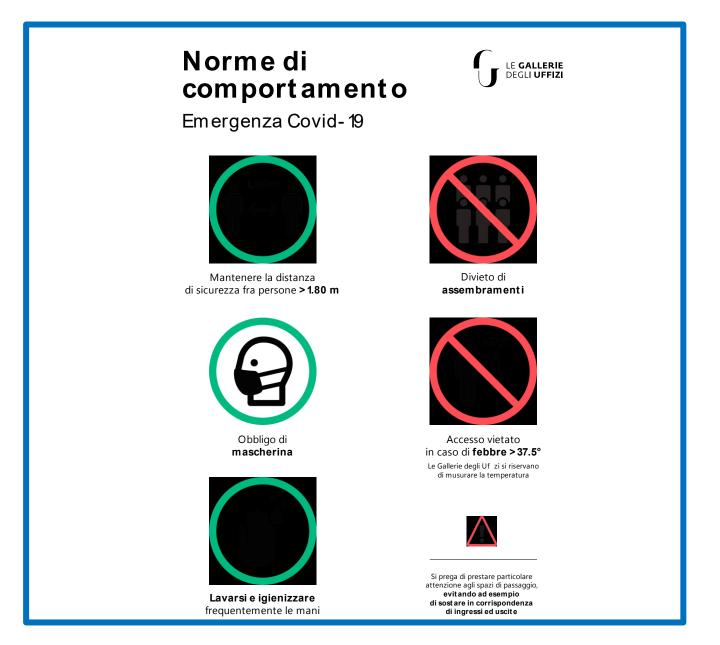
VISITING THE **UFFIZI** IS A **WONDERFUL EXPERIENCE**I **LOOK** AT THE ARTWORK AND ENJOY DOING **ACTIVITIES** WITH THE SHEETS I FIND INSIDE MY **BAG**




THE **UFFIZI** IS A VERY BIG AND IMPORTANT **MUSEUM**, VISITED BY MANY PEOPLE IT IS A **SAFE**, **BEAUTIFUL PLACE** WHERE YOU CAN SPEND TIME LOOKING AT **PAINTINGS**



WHEN I GET TO THE SQUARE IN FRONT OF THE UFFIZI, I MIGHT SEE A LOT OF PEOPLE AND HEAR A LOT OF NOISE



FOR MY OWN SAFETY I MUST KEEP A DISTANCE OF AT LEAST 1 METER FROM OTHER PEOPLE AND SANITIZE MY HANDS



I GO TO THE TICKET OFFICE



I GO IN AND GET THE **TICKETS**, I DO THE SECURITY CHECKS THAT IS VERY IMPORTANT FOR EVERYONE'S TRANQUILLITY




THERE MIGHT BE A QUEUE, I MIGHT HEAR NOISE: PEOPLE TALKING, PHONES RINGING, THE SOUND OF METAL DETECTORS
BUT I DON'T HAVE TO WAIT LONG



I TAKE MY **TICKETS** AND GO OUT



I HEAD TOWARDS THE **AUDITORIUM VASARI**



I ENTER THE **AUDITORIUM VASARI**



I DO THE SECURITY CHECKS.
THAT IS VERY IMPORTANT FOR EVERYONE'S TRANQUILLITY



I TAKE THE **CONTAINER** AND PUT MY JACKET, PURSE, BACKPACK, FANNY PACK, KEYS, WALLET, AND EVERYTHING ELSE IN MY POCKETS INTO IT



I STEP THROUGH THE METAL DETECTOR



I TAKE THE THINGS I LEFT INSIDE THE CONTAINER AND PUT IT BACK IN ITS PLACE



I CAN BORROW A **BEAUTIFUL BAG** TO DO SOME **ACTIVITIES** INSIDE THE MUSEUM, IF I WANT





THE BAG IS **TRANSPARENT** WITH A SHOULDER STRAP AND I CAN FIND MANY THINGS INSIDE: THE **MAP OF THE MUSEUM**, **SHEETS FOR THE ACTIVITIES**, **HEADPHONES**, **CARDS FOR COMMUNICATION** AND OTHER OBJECTS THAT I CAN USE



AFTER TAKING THE BAG AND DELIVERING MY ID CARD, I CAN HEAD TOWARDS THE CORRIDOR




I WAIT FOR THE ELEVATOR



I PRESS NUMBER 2 TO GO TO THE SECOND FLOOR



I WALK STRAIGHT TO THE DOOR




I WALK STRAIGHT TO THE DOOR



I CONTINUE WALKING STRAIGHT TO THE CORRIDOR



I CONTINUE WALKING TO THE RIGHT
THE MUSEUM HAS VERY **BRIGHT** AND **COLORFUL CORRIDORS**





I GO LEFT




IN THE CORRIDORS CAN FIND A LITTLE **CROWD** AND **NOISE**.

IF I WANT I CAN PUT THE **HEADPHONES** I FIND IN MY BAG.

IN THE CORRIDOR I FIND SOME **BENCHES** WHERE I CAN REST



I ENTER ROOM **A5 GIOTTO - CIMABUE**TO BEGIN THE TOUR WITH THE **ACTIVITIES** I FIND IN THE BAG



INSIDE THE ROOMS, THE ARTWORKS ARE PROTECTED BY SPACERS, IF I GET OVER ONE OF THEM, THE ALARM WILL SOUND





I CAN GET THE **ACTIVITY NOTEBOOK** IF I WANT TO



THE FIRST ARTWORK IS IN ROOM **A7 LORENZO MONACO - GENTILE DA FABRIANO**IT IS CALLED **ADORATION OF THE MAGI** BY GENTILE DA FABRIANO



IF I WANT, I CAN **OBSERVE** THE PAINTING AND TAKE THE ACTIVITY NOTEBOOK OUT FROM THE BAG **TO DO THE ACTIVITY**




I FIND THE SECOND ARTWORK IN THE ROOM **A7 LORENZO MONACO GENTILE DA FABRIANO** IT IS CALLED **CORONATION OF THE VIRGIN** BY LORENZO MONACO



IF I WANT, I CAN TAKE THE NOTEBOOK, OBSERVE THE PAINTING, AND DO THE ACTIVITY



I GET TO ROOM **A11 BOTTICELLI - SPRING**, THERE MAY BE A BIT OF A CROWD AND A BIT OF NOISE



I FIND THE THIRD ARTWORK IN ROOM **A11 BOTTICELLI - SPRING**, IT IS CALLED **ANNUNCIATION** BY SANDRO BOTTICELLI



IF I WANT, I CAN TAKE THE NOTEBOOK, OBSERVE THE PAINTING, AND DO THE ACTIVITY



IN ROOM A12 I CAN SEE THE VENUS OF BOTTICELLI. THIS ROOM COULD BE VERY CROWDED



I FIND THE FOURTH ARTWORK IN ROOM **A13 HUGO VAN DER GOES**. IT'S CALLED **ADORATION OF THE SHEPHERDS** BY HUGO VAN DER GOES



IF I WANT, I CAN TAKE THE NOTEBOOK, OBSERVE THE PAINTING, AND DO THE ACTIVITY



I CAN **OBSERVE** THE SO-CALLED **TRIBUNA**, **ROOM A16**, IF I WANT TO




I CAN SEE THE TRIBUNA FROM THE EXTERNAL DOOR



THE ROOM IS VERY **BEAUTIFUL** AND **COLORFUL**, THERE ARE **MANY STATUES**



TO CARRY OUT THE FIFTH ACTIVITY WITHIN THE A17 ROOM



TO DO THE FIFTH ACTIVITY, I MOVE TO **ROOM A18 SALA - ANTONELLO DA MESSINA, ANDREA MANTEGNA, GIOVANNI BELLINI**



IF I WANT TO, I CAN OPEN THE SHEETS, LOOK AT THE FRESCOES AND DO THE ACTIVITY



I WALK OUT OF ROOM **A21 - QUATTROCENTO LOMBARD PAINTING**, AND FIND MYSELF AGAIN IN THE CORRIDOR




FROM THIS POINT I CAN SEE A **BEAUTIFUL VIEW** OF **THE CITY**



IF I WANT, I CAN USE THE **TRANSPARENT** AND **COLORED SHEETS** THAT I FIND INSIDE THE BAG




I **LOOK OUT** THE WINDOW, I LOOK AT THE VIEW



I CONTINUE TO THE RIGHT, IN THE CORRIDOR I FIND THE BENCHES WHERE I CAN REST. THERE ARE MANY WINDOWS HERE TOO



I CAN ENTER THE FIRST DOOR ON THE LEFT TO CONTINUE MY VISIT



I GO STRAIGHT ON UNTIL ROOM A28



THE SIXTH WORK I FIND IT IN THE ROOM **A28 FILIPPINO LIPPI - PIERO DI COSIMO**. IT IS CALLED **THE LIBERATION OF ANDROMEDA** DI PIERO DI COSIMO



IF I WANT, I CAN TAKE THE NOTEBOOK, OBSERVE THE PAINTING, AND DO THE ACTIVITY



IN THE ROOM A31 LUCA SIGNORELLI I CAN ADMIRE A BEAUTIFUL VIEW OF FLORENCE



I WATCH THE CITY FROM THE WINDOW




FROM THE ROOM A31 I CONTINUE UNTIL THE CORRIDOR



I TURN TO THE LEFT AND CONTINUE IN THE CORRIDOR UP TO THE DOOR



I GET TO THE EXIT



I WALK THROUGH THE FIRST ROOM



I CONTINUE WALKING UNTIL THE ELEVATOR



I TAKE THE ELEVATOR



I RETURN THE **ACTIVITY BAG** AND TAKE BACK MY DOCUMENTS



I CAN TAKE THE **POSTCARDS** THAT ARE IN THE BAG WITH ME AS A REMINDER OF THIS **BEAUTIFUL EXPERIENCE!**



THE TOUR IS FINISHED! I DID GREAT!
THE MUSEUM IS A FUN PLACE