

Australia's newest lithium producer

Site visit presentation Grants operation and BP33 Project

16 November 2023



Important and cautionary notes

This presentation has been prepared by Core Lithium Ltd ("Core", "Company") and provides a general overview of the Company and its strategy.

This presentation does not purport to be all-inclusive or to contain all the information that you or any other party may require to evaluate the prospects of the Company. None of the Company, any of its related bodies corporate or any of their representatives assume any responsibility for, or makes any representation or warranty, express or implied, with respect to the accuracy, reliability or completeness of the information contained in this presentation and none of those parties have or assume any obligation to provide any additional information or to update this presentation. The information in this presentation should be read in conjunction with Core's other periodic and continuous disclosure announcements lodged with the Australian Securities Exchange (**ASX**), which are available at www.asx.com.au.

To the fullest extent permitted by law, the Company, its respective affiliates and representatives, related bodies corporate, officers, employees, partners, agents and advisers make no representation or warranty (express or implied) as to the currency, accuracy, reliability, reasonableness or completeness of the information in this presentation and expressly disclaims all responsibility and liability for any loss or damage arising in respect of your reliance on the information contained in this presentation (including your reliance on the accuracy, completeness or reliability of that information), or any errors in or omissions from this presentation, including any liability arising from negligence.

The Finniss Lithium Project as described in this presentation is at the production stage, and potential investors should understand that mineral exploration, development and mining are high-risk undertakings. There is no guarantee that the Finniss Lithium Project can be economically exploited.

This document contains statements which may be in the nature of forward-looking statements. No representation or warranty is given, and nothing in this presentation or any other information made available by the Company or any other party should be relied upon as a promise or representation, as to the future condition of the respective businesses and operations of the Company.

Competent Person Statements

Core confirms that it is not aware of any new information or data that materially affects the information included in previous announcements (as may be cross referenced in the body of this announcement) and that all material assumptions and technical parameters underpinning the Mineral Resource estimates, Ore Reserve estimates, production targets and forecast financial information continue to apply and have not materially changed. This release contains "forward-looking information" that is based on the Company's expectations, estimates and projections as of the date on which the statements were made. This forward-looking information includes, among other things, statements with respect to feasibility studies, the Company's business strategy, plan, development, objectives, performance, outlook, growth, cash flow, projections, targets and expectations, and Mineral Resources and Reserves.

Currency

Unless otherwise stated, all cashflows are in Australian dollars, are undiscounted and are in real terms (not subject to inflation/escalation factors), and all years are calendar years. C1 Operating Costs references in USD throughout this presentation have been derived by converting AUD using an exchange rate of 0.70 AUD/USD.

Forward-looking Statements

Generally, this forward-looking information can be identified by the use of forward-looking terminology such as 'outlook', 'anticipate', 'project', 'target', 'likely',' believe', 'estimate', 'expect', 'intend', 'may', 'would', 'could', 'should', 'should', 'scheduled', 'will', 'plan', 'forecast', 'evolve' and similar expressions. Persons reading this release are cautioned that such statements are only predictions, and that the Company's actual future results or performance may be materially different. Forward-looking information is subject to known and unknown risks, uncertainties and other factors that may cause the Company's actual results, level of activity, performance or achievements to be materially different from those expressed or implied by such forward-looking information. Forward-looking information is developed based on assumptions about such risks, uncertainties and other factors set out herein, including but not limited to general business, economic, competitive, political and social uncertainties; the actual results of current exploration, development and construction activities; conclusions of economic evaluations; changes in project parameters as plans continue to be refined; future prices of lithium; possible variations of ore grade or recovery rates; failure of plant, equipment or processes to operate as anticipated; accident, labour disputes and other risks of the mining industry; and delays in obtaining governmental approvals or financing or in the completion of development or construction activities. This is not exhaustive of the factors that may affect forward-looking information. These and other factors should be considered carefully, and readers should not place undue reliance on such forward-looking statements whether as a result of new information, estimates, or options, future events or results or otherwise, unless required to do so by law. Statements regarding plans with respect to the Company's mineral properties may contain forward-looking statements in relation to future matters t

Past Performance

Past performance information given in this presentation is given for illustrative purposes only and should not be relied upon as (and is not) an indication of future performance.

Australia's newest lithium producer



γ October 2022

Commissioning of Crushing Plant

December 2022

DSO Sale

February 2023

First concentrates produced

A May 2023 First Concentrate Sale

Sustainability

- Critical Risk Management implementation across site, projects and exploration
- Establishment of emergency response capabilities
 - o agreement in place with CareFlight
- Health monitoring
 - o dust and noise exposure
- Wet season update
 - \$11M capital works program to increase storage
 - high efficiency sediment basins conversions
 - o water quality monitoring
- Land management
 - \circ fire and weed control

- Community Grants scheme commenced
 - o over 20 local recipients in 2023
 - next round to be released in Feb 2024
- Sponsorship of Darwin Festival
- Sponsorship Charles Darwin University Student passes to Mining the Territory Conference
- Engagement of Kenbi Rangers for on country activity and environmental activities
- Attendance at local markets
- Engagement with local schools
- Engagement with NTG on environment, roads and infrastructure
- Quarterly newsletters distributed to community

"We embrace our role in the energy transition and acknowledge our responsibility to sustainably manage our operations to contribute to a lower carbon future. As we grow in maturity, Core's focus is on safe, reliable, and sustainable operations that consider the wellbeing of our people, the environment and the community in which we operate.'

Excellent logistics chain close to Darwin City and Port

88km by Road from Darwin Port



Darwin Port is 88km by sealed road – Australia's closest port to China

existing bulk handling facilities

Capital City of Darwin

- international airport
- all services and contractors
- drive-in / drive-out workforce

Well established relationships with the Northern Territory Government

Mining

Conventional blast, load and haul open pit mining, improvement projects underway

Mining performance improved ending October strongly

- mining productivity improvement led to an 8% increase in Q1 TMM compared to previous quarter
- blasting and dig unit availability improvement led to record ore extraction in September
- the plant saw a more consistent ore feed with improved operations in the pit

Grants pit wall stability is managed by

- two IDS Hydra radars
- prism monitoring
- manual extensometers
- drone imagery
- laser scanning

Fleet

- 4 x excavators
 - 2 x Liebherr 19200
 - 2 x Liebherr 9150
- 18 x 100t haul trucks
- 5 x dozers

Focus on ROM build

• 248,000t at 13 November

Suite of improvement projects

- Hot seating
- Pre-start improvement
- Critical spares management
- Additional drill rig
- Increased ROM storage
- capacity and stockpile



corelithium.com.au

Ability to draw on a skilled workforce – 300+ local





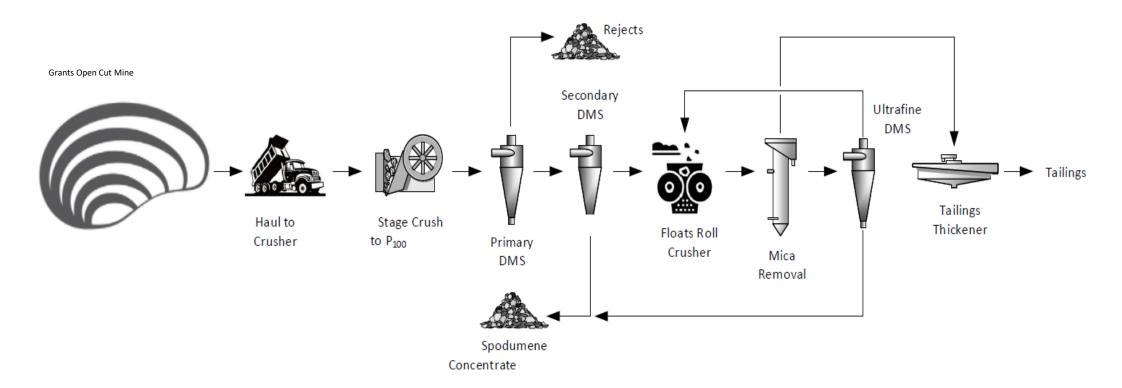




corelithium.com.au

Processing

Flowsheet now being optimised



Crush to 10mm topsize

Reagent medium– FeSi

Dense spodumene separates well from lighter quartz/feldspar using gravity separation

Improvements in wet season preparedness

Improving surface water and mine water management


- Additional mine water dams
- Additional sediment basins
- · Installation of monitoring gauge stations, water level sensors
- Additional pumps, piping infrastructure
- Additional manning for water management
- Increased space on ROM pad
- Road sheeting with imported rock






Recovery improvement trials seeing uplift


Improvement projects





Recovery improved to 56% in October

Recoveries continue to improve in November



Spodumene concentrate production (tonnes) vs recovery (%), (RHS)



DMS Output • Recovery

Note: Ave con grade for October was 4.5%

BP33: Site works well underway

3D Design for BP33 Box Cut





- Box cut length 288m
- Box cut depth 40m (design)
- 354,390t excavated (393,348t total)
- All 2,062 steel tunnel segments for the covered box cut have been delivered to site
- Box cut Tunnel Liner foundations under construction (October 2023)
- Wide end of BP33 Box Cut (October 2023)
- 800t of steel reinforcing for arch footings
- Concrete batch plant (with cooling) now on site. Footings for tunnel liners now being installed.

Appendix

Q1 2024 summary

Ramp up continuing - improvements in both mining and processing

Management commentary

- Concentrate production of 20,692t at an average 5.0% Li₂O grade with all products meeting customer specification
- · Grants pit wall stability monitoring continues with second radar installed
- Wet season preparedness is well progressed and includes haul road upgrades and investment in water storage facilities and new dewatering equipment
- As at 31 October there were 248,000t of ore on the ROM pad
- Recovery of 50% achieved for the quarter compared to 49% previous quarter with adjustments to screen sizing, reagent set points and other process parameters
- Agreement finalised with one customer to allow acceptance of concentrate with a minimum grade of 4.5%. A similar agreement is being finalised with our second for the FY24 period.
- · Test work and trials to improve plant recoveries continued as a priority

Quarterly Operating Performance

		Q3 FY23	Q4 FY23	Q1FY24	
Production					
Spodumene concentrate produced	tonnes	3,589	14,685	20,692	
Recovery	%	47	49	50	
Sales					
DSO Shipments	tonnes	14,774	_	-	
Spodumene Concentrate Shipments	tonnes	_	5,423	23,424	
Concentrate grade shipped	%	n/a	5.4	5.2	
Lithium fines shipped	tonnes	_	_	15,002	

Finniss operational update...cont.

Costs broadly in line, cash impacted by shipment timing and QP adjustment

- C1 unit costs of \$904/t were broadly in line with the previous quarter
- The build up in ore on the ROM pad, resulted in \$985/t being deferred to inventory
- Before inventory movements, cash operating unit cost of \$1,889/t were 11% higher than the previous quarter, due to a lower strip ratio, resulting in a higher proportion of the mining costs being expensed (rather than capitalised)
- Closing cash of \$202.1 million included \$107.9 million in proceeds from the equity raise and SPP in August
- The operating cash outflow of \$25.97 million reflects:
 - the timing of shipments, with 8,527t of concentrate at the Darwin port at 30 September, which was included in the early October shipment; and
 - the repayment of \$27.7 million to Yahua, in respect of a QP adjustment. The QP adjustment resulted from the significant fall in the lithium spodumene price between the date of prepayment and the end of the quotational period.
- Excluded from the cashflows in the quarter are the cash receipts relating to the 13,100t shipment in July. These tonnes were part of the prepayment arrangement with Yahua with the cash received in Q4FY23.

Quarterly Operating Performance

		Q3 FY23	Q4 FY23	Q1FY24
Cost of production				
Cash operating unit cost	A\$/t	2,386	1,691	1,889
Inventory and other (non-cash)	A\$/t	(198)	(789)	(985)
C1 unit cost	A\$/t FOB	2,188	902	904
C1 unit cost plus royalties	A\$/t FOB	2,323	1,416	1,067

BP33: SITE WORKS

Box Cut – Tunnel Liner foundations under construction (October 2023)



Concrete batch plant (with cooling) now on site. Footings for tunnel liners now being installed.

FINNISS MINERAL RESOURCES

Mineral Resource Estimate for the Finniss Lithium Operation (0.5% Li ₂ O cut-off)									
Mineral Resource	Measured		Indicated		Inferred		Total		
	Tonnes (Mt)	Li ₂ O %	Li ₂ O Contained Metal (kt)						
Grants*	1.93	1.50	0.61	1.49	0.37	1.27	2.91	1.47	42.7
BP33*	2.85	1.44	6.51	1.55	1.14	1.59	10.50	1.53	160.1
Carlton	2.20	1.38	2.69	1.39	1.29	1.37	6.18	1.38	85.5
Hang Gong	-	-	1.51	1.18	1.95	1.14	3.46	1.16	40.0
Sandras	-	-	1.17	0.92	0.57	0.82	1.73	0.89	15.4
Lees [#]	-	-	0.88	1.24	0.35	1.05	1.23	1.19	14.6
Ah Hoy	-	-	0.67	1.16	0.38	1.17	1.05	1.16	12.2
Booths [#]	-	-	0.80	1.05	0.70	1.06	1.50	1.05	15.8
Bilatos	-	-	-	-	1.92	1.03	1.92	1.03	19.9
Penfolds	-	-	-	-	0.57	1.04	0.57	1.04	5.9
Total	6.98	1.44	14.8	1.37	9.20	1.18	31.10	1.33	412.1

Note: Totals within this table are subject to rounding. * Net decrease due to mining depletion. # Re-classified with no additional data.' The above Mineral resource is current at the time of release on 18 April 2023 for all resources apart from BP33 which is current as at 16 October 2023.

ASX Release: "Significant increase to Finniss Mineral Resources" dated 18 April 2023. Total Mineral Resources of 30.6Mt @ 1.31% Li₂O. Measured Mineral Resource 6.98Mt @ 1.45% Li₂O / Indicated Mineral Resource 12.4Mt @1.33% Li₂O. Inferred Mineral Resource 11.3Mt @ 1.21% Li₂O. Core Lithium confirms that the Company is not aware of any new information or data that materially affects the Mineral Resource Estimates cross referenced in this report and confirms that all material assumptions and technical parameters underpinning the estimates continue to apply and have not materially affects the Mineral Resource Estimates cross referenced in this report and confirms that all material assumptions and technical parameters underpinning the estimates cross referenced in this report and confirms that all material assumptions and technical parameters underpinning the estimates cross referenced in this report and confirms that all material assumptions and technical parameters underpinning the estimates cross referenced in this report and confirms that all material assumptions and technical parameters underpinning the estimates continue to apply and have not materially affects the Mineral Resource Estimates cross referenced in this report and confirms that all material assumptions and technical parameters underpinning the estimates continue to apply and have not materially changed.

PROJECT PIPELINE AND SUSTAINING GROWTH

Resource Definition Development Production / Extension Project Discoverv Production until late CY25 Grants Progress open pit expansion study Resources: 2.91Mt @ 1.47% Li₂O Progress study work and reserve Grants Open pit extension / underground definition drilling **Resource included in Grants** Complete FS / Early works. Infill drilling planned to convert **BP33** inferred resources to measured and indicated. Resources: 10.5Mt @ 1.53% Li₂O Targeting FID Q1 CY24 and first production in CY26 Drilling ongoing at Carlton to support Carlton additional resource definition. Study work Resources: 6.2Mt @ 1.38% Li₂O expected to be completed by end of CY24 Hang Gong Progress study work / further drilling Resources: 3.5Mt @ 1.16% Li₂O Lees-Booths Progress study work / further drilling Resources: 2.7Mt @ 1.11% Li₂O Sandras, Bilatos, Penfolds, Ah Hoy Drilling to expand resource Resources: 5.3Mt @ 1.01% Li₂O Finniss District, Shoobridge, **Exploration drilling Anningie-Barrow Creek**

NOTES

1 ASX Release: "Significant increase to Finniss Mineral Resources" dated 18 April 2023. Total Mineral Resource of 30.6Mt @ 1.31% Li₂O. Measured Mineral Resource 6.98Mt @ 1.45% Li₂O / Indicated Mineral Resource 1.3Mt @ 1.21% Li₂O.

Core Lithium confirms that the Company is not aware of any new information or data that materially affects the Mineral Resource Upgrade" dated 16 October 2023. Core Lithium confirms that the company is not aware of any new information or data that materially affects the Mineral Resource Estimates cross referenced in this report and confirms that all material assumptions and technical parameters underpinning the estimates continue to apply and have not materially changed. "BP33 Mineral Resource Upgrade" dated 16 October 2023. Core Lithium confirms that the company is not aware of any new information or data that materially affects the Mineral Resource Estimates cross referenced in this report and confirms that all material assumptions and technical parameters underpinning the estimates continue to apply and have not materially changed. For full details refer to slide 19.

18

Core Lithium Ltd Level 9, 2 Mill Street, Perth, WA, 6000

INVESTOR ENQUIRIES

Natalie Worley Investor Relations +61 8 8317 1700

MEDIA ENQUIRIES

Gerard McArtney Account Manager +61 421 505 557 Cannings Purple

Authorised for release by the Board of Core Lithium Ltd