DARRICK E. ANTELL M.D. F.A.C.S.

BOARD CERTIFIED PLASTIC SURGEON


Photo Submission Instructions

Get the necessary photos taken. It is imperative that you use a zoom lens with adequate lighting and a solid color background for these shots. Any camera with a zoom lens at full magnification should be sufficient for these pictures. A normal point and shoot wide angle lens will distort the area. Use a solid background with good lighting and no shadows.

See examples below so that you may accurately understand photo angles. Depending on the procedure desired, different angles and areas are required. Please follow instructions below for which angles are required for each procedure.

Photo Instructions Per Procedure

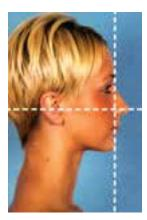
Facelift / Forehead Lift / Brow Lift / Facial Implants:



Front View



3/4 View



Side View

Rhinoplasty (Nasal Surgery):



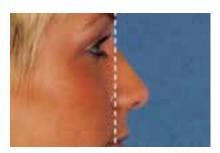
Front View



Basal View

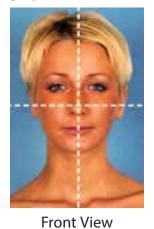


3/4 View



Side View

Otoplasty (Ear Surgery):







Rear View Side View

Blepharoplasty (Upper or Lower Eyelid Surgery):



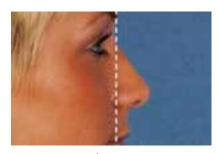








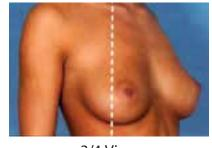
3/4 View

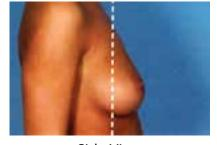


Side View

Breast Augmentation / Breast Lift / Breast Reconstruction / Breast Reduction / Male Breast Reduction:







Front View 3/4 View

Side View

Liposuction / Tummy Tuck:











Side View

Thigh Lift / Lower Body Lift:



Front View



Front 3/4 View



Side View



Rear 3/4 View



Rear View

Post Bariatric Total Body Lift:







3/4 View



Side View



Front View



Front 3/4 View



Side View



Rear 3/4 View



Rear View

Photo Submission Instructions For Phone Consultation

You may choose to **email photos** later in a seperate email **or** send via **regular mail** to the below address:

Darrick E. Antell M.D. F.A.C.S. 850 Park Avenue New York, NY 10075

Atten: Phone Consultation Photo Submit

When mailing photos via regular mail, please send letter with your full name to identify your photos and any further questions you may have for Dr. Antell.