FY23 Financial Results

For the period ending 30 June 2023

22 August 2023







Disclaimer

This investor ASX/TSX release (Release) has been prepared by Allkem Limited (ACN 112 589 910) (the Company or Allkem). It contains general information about the Company as at the date of this Release. The information in this Release should not be considered to be comprehensive or to comprise all of the material which a shareholder or potential investor in the Company may require in order to determine whether to deal in Shares of Allkem. The information in this Release is of a general nature only and does not purport to be complete. It should be read in conjunction with the Company's periodic and continuous disclosure announcements which are available at allkem.co and with the Australian Securities Exchange (ASX) announcements, which are available at www.asx.com.au.

This Release does not take into account the financial situation, investment objectives, tax situation or particular needs of any person and nothing contained in this Release constitutes investment, legal, tax, accounting or other advice, nor does it contain all the information which would be required in a disclosure document or prospectus prepared in accordance with the requirements of the Corporations Act 2001 (Cth) (Corporations Act). Readers or recipients of this Release should, before making any decisions in relation to their investment or potential investment in the Company, consider the appropriateness of the information having regard to their own individual investment objectives and financial situation and seek their own professional investment, legal, taxation and accounting advice appropriate to their particular circumstances.

This Release does not constitute or form part of any offer, invitation, solicitation or recommendation to acquire, purchase, subscribe for, sell or otherwise dispose of, or issue, any Shares or any other financial product. Further, this Release does not constitute financial product, investment advice (nor tax, accounting or legal advice) or recommendation, nor shall it or any part of it or the fact of its distribution form the basis of, or be relied on in connection with, any contract or investment decision.

The distribution of this Release in other jurisdictions outside Australia may also be restricted by law and any restrictions should be observed. Any failure to comply with such restrictions may constitute a violation of applicable securities laws.

Past performance information given in this Release is given for illustrative purposes only and should not be relied upon as (and is not) an indication of future performance.

Forward-looking statements are based on current expectations and beliefs and, by their nature, are subject to a number of known and unknown risks and uncertainties that could cause the actual results, performances and achievements to differ materially from any expected future results, performances or achievements expressed or implied by such forward-looking statements, including but not limited to, the risk of further changes in government regulations, policies or legislation; the risks associated with the continued implementation of the merger between the Company and Galaxy Resources Ltd, risks that further funding may be required, but unavailable, for the ongoing development of the Company's projects; fluctuations or decreases in commodity prices; uncertainty in the estimation, economic viability, recoverability and processing of mineral resources; risks associated with development of the Company Projects; unexpected capital or operating cost increases; uncertainty of meeting anticipated program milestones at the Company's Projects; risks associated with investment in publicly listed companies, such as the Company; and risks associated with general economic conditions.

Subject to any continuing obligation under applicable law or relevant listing rules of the ASX, the Company disclaims any obligation or undertaking to disseminate any updates or revisions to any forward-looking statements in this Release to reflect any change in expectations in relation to any forward-looking statements or any change in events, conditions or circumstances on which any such statements are based. Nothing in this Release shall under any circumstances (including by reason of this Release remaining available and not being superseded or replaced by any other Release or publication with respect to the subject matter of this Release), create an implication that there has been no change in the affairs of the Company since the date of this Release.

This release was approved by Martin Perez de Solay, CEO and Managing Director of Allkem Limited.

Agenda

Financial Capturing Operations Summary Project Update global growth Results Execution & in Lithium Growth Strategy

3

FY23 Summary

Record results and delivering strategy to create a leading global integrated lithium producer

Corporate

Acquired Maria Victoria

And divested Borax assets

Merger with Livent

To accelerate current growth strategy

US\$130mil Sustainability Linked Loan

Completed post reporting period with IFC for Sal de Vida Stage 1

Sustainability

Group TRIFR ↓ to 1.98

12 MMA for the group

Group Net Zero Plan

Established

Operations

16,703 tonnes

Record Li₂CO₃ produced from Olaroz

Record Financials

US\$ 1.2B

Group Revenue ~1.6x increase YoY

US\$ 1.1B

Gross Profit ~1.8x increase YoY

US\$ 910 mil

EBITDAIX

~1.8x increase YoY

130,984 dmt

Spodumene concentrate produced from Mt Cattlin

US\$ 525 mil

Group Net Profit After Tax from continuing operations

~1.6x increase YoY

US\$ 648 mil

Net cash balance¹
~1.6x increase YoY

Growth Pipeline

Naraha Lithium Facility

First production achieved

Olaroz Stage 2

First production in July 2023

Sal de Vida Stage 1

First two strings of brine ponds near completion

James Bay

Federal Approval for ESIA Resource upgraded to 110Mt²

Mt Cattlin

Mine life extension confirmed

- 1. Net cash includes Naraha cash balances and financing facility at 75% interest, and Olaroz cash deposits to secure project borrowings. Related party loans are excluded.
- 2. Post year end ASX release "James Bay resource increased by 173% to 110 Mt" on 11 August 2023

Financial Results



Profit and Loss Results – Key Highlights

Record operational performance taking advantage of strong prices for excellent financial results

Revenue

US\$ 1.2 B

1 62% on FY22

EBITDAIX

US\$ 910 mil

↑ 78% on FY22

NPAT

US\$ 525 mil

↑ 57% on FY22

Highlights



Material lift in pricing

- Record full year production from Olaroz
- Strong H2 production from Mt Cattlin, up 185% compared to H1 FY23
- Lithium carbonate average FOB price of US\$43,981/t in FY23 (US\$23,398/t in FY22)
- Spodumene concentrate average CIF price of US\$4,879/dmt in FY23 (US\$2,221/dmt in FY22)

Cash costs of goods sold

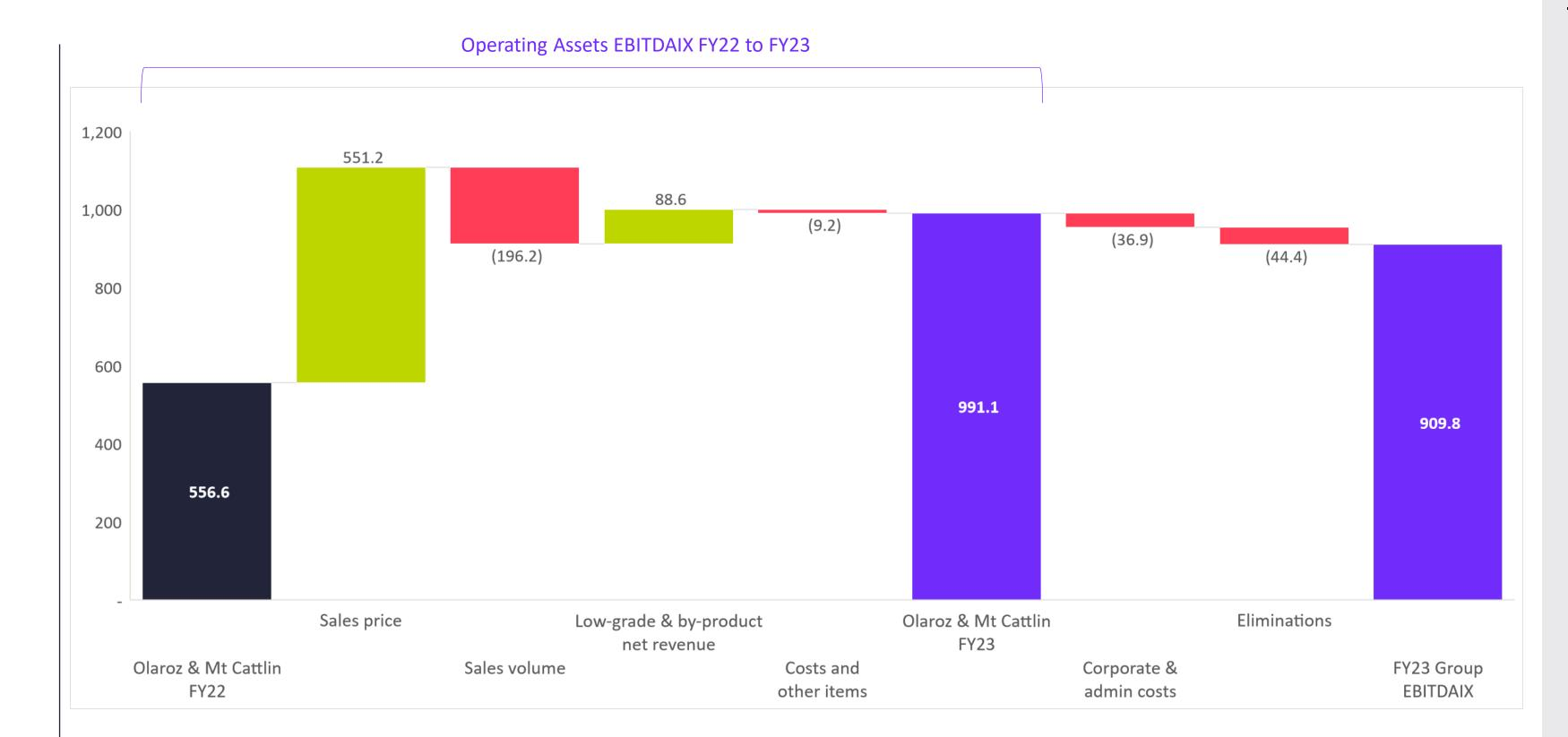
- Olaroz cash cost of goods sold US\$5,014/t in FY23, compared to US\$4,282/t in FY22.
 Impacted by higher costs for raw materials, energy costs and inflation impact. Export incentives removed from 3rd quarter FY23.
- Spodumene concentrate cash cost of production was US\$909/dmt, compared to US\$420/dmt in FY22. Increased costs for mining due to pit transition, mining contract performance, inflation, and lower production year on year. Higher production, lower costs expected in FY24

EBITDAIX margin

• EBITDAIX margin of 75%, compared to 69% in FY22

Profit and Loss Results – Record Business Performance

Strong pricing delivers record operating profit





Highlights

- Strong pricing results for both lithium carbonate and spodumene concentrate, resulting in record revenue, EBITDAIX and profits, despite lower sales of spodumene concentrate compared to FY22
- Record production performance from Olaroz and significant operational improvements at Mt Cattlin in H2 FY23
- Higher input costs, and inflation impacts, mostly offset by effective cost control with focus on safety, operating practices, excellent plant reliability, low downtime and improved energy efficiency
- Sales of low-grade spodumene and carbonate by-products supplemented customer requirements during high price environment
- Eliminations relate to unrealised profit on feedstock supplied to Naraha

Balance Sheet and Cash Flow – Key Highlights

Material operating cash flow further strengthening balance sheet

Operating cashflow

US\$ 775 mil

1 >63% on FY22

Capital Investment
Outflows

US\$ 464 mil²

Olaroz, Mt Cattlin, SDV and James Bay

Net cash

US\$ 648 mil ³

↑ 55% on June 2022



Highlights

- Increase in net cash balance of US\$230.3m
 - Cash flow from operations lifted to US\$775m in FY23, compared with US\$476m in FY22¹
 - Significant US\$464m investment in Olaroz,
 Mt Cattlin, Sal de Vida and James Bay
 projects including exploration spend
- Significant balance sheet flexibility
 - Net cash balance increased to US\$648m at FY23, compared with US\$418m at FY22
 - Limited bank borrowings of US\$190m related to Olaroz project finance

Notes:

- 1. Operating cashflow excludes VAT on capital expenditure, includes Deferred Stripping costs.
- 2. Cash outflows for Exploration and Evaluation activities and Property, Plant and Equipment, excluding cash outflows for Deferred Stripping at Mt Cattlin.
- 3. Net cash includes Naraha cash balances and financing facility at 75% interest, and Olaroz cash deposits to secure project borrowings. Related party loans are excluded.

Operations Update



Olaroz

LOCATION

STATUS

→ OWNERSHIP

Record production and revenue

Jujuy Province, Argentina

Operation

Lithium Carbonate

66.5%

Strong operational and financial performance

Metric	UoM	FY23	PCP%
Production Volume	tonnes	16,703	30%
Unit cash costs of sales	FOB US\$/ tonne	5,014	17%
Sales	tonnes	13,186	5%
Revenue	US\$ mil	592	102%
EBITDAIX	US\$ mil	475	116%



- Record revenue of lithium carbonate ~US\$580 mil from sales
- An additional US\$12.3 mil in revenue was generated from byproduct sales reflecting strong market conditions
- Cash unit cost of sales of US\$5,014/t, reflecting impacts of inflation and higher costs for raw materials and energy. Export incentives were removed from 3rd quarter FY23
- Gross cash margin of 89%, increasing from 82% in FY22
- Acquired the prospective Maria Victoria tenements to the north of Olaroz while divesting Borax. These materially contributed to the resource upgrade

FY24 Guidance

22,000 to 26,000 tonnes lithium carbonate production from combined Stages 1 and 2

Mt Cattlin

• LOCATION

STATUS

PRODUCT

Western Australia

Operation

Spodumene concentrate

100%

Operational and financial performance

Metric	UoM	FY23	PCP% ⁴
Production volume	Dry metric tonnes	130,984	-10%
Product grade	Li ₂ O %	5.3	-5%
Unit cash costs of production ¹	FOB Esperance US\$/ tonne	909	116%
Sales ²	Dry metric tonnes	105,291	-48%
Revenue ³	US\$ mil	616	36%
EBITDAIX	US\$ mil	516	54%

- Spodumene concentrate production excludes low grade. Excluding marketing and royalties.
 Spodumene concentrate sales excludes low grade.
- 3. Inclusive of low grade spodumene and tantalum sales.
- 4. Includes production from completion of merger on 25 August 2021

Strong 2H production and cost performance, delivering high quality product at sustained prices

- Record revenue of ~US\$616M from sales, including US\$514mil from SC sales and US\$99mil from low grade sales
- Robust gross cash margin of 78%, similar to FY22 80%
- Average cash costs of spodumene production¹ of US\$909/dmt reflects high level of stripping activities

FY24 Guidance

- 210,000 to 230,000 tonnes spodumene production
- Unit cost of production US\$850/dmt with higher strip ratio as Stage 4 is developed

Mine life Extension

- Drilling campaign of 31,231m led to Resource Extension and informed Reserve update
- Reserve updated to 7.1Mt at 1.2% Li₂O
- Confirmed 4-5 year mine extension to 2027-2028 via open pit methods
- Studies underway for underground mining option
- Recently acquired 80% of Madoonia tenements near Bald Hill covering 440km² in JV with Lithium WA Investments

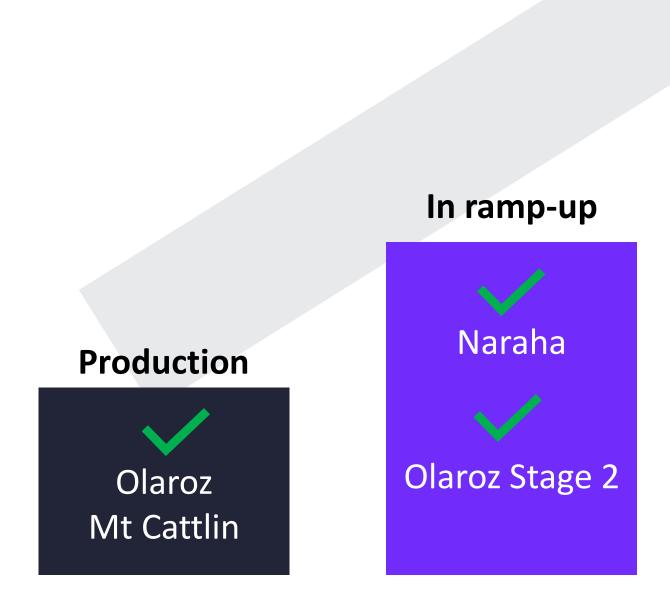


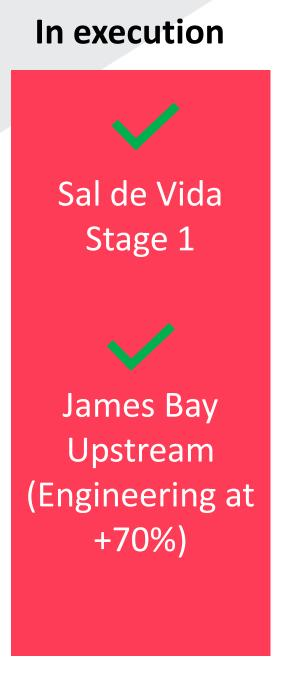
Focused on growth pipeline and execution

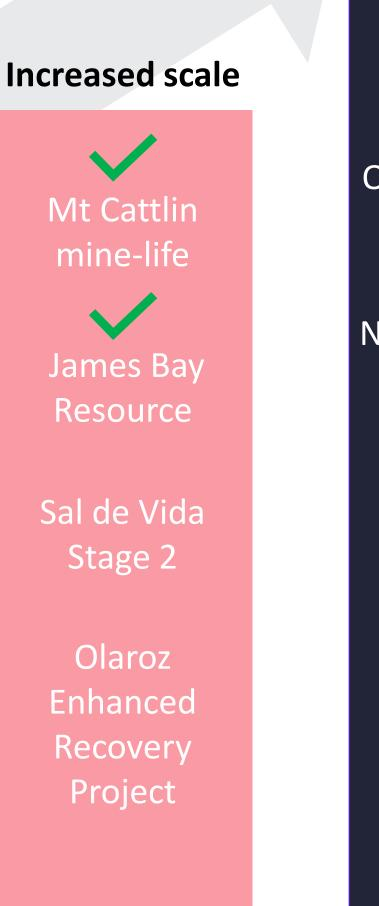


World class assets will triple production

- 1 Optimise
- 2 Execution and delivery
- 3 Value added expansion









Olaroz Stage 2

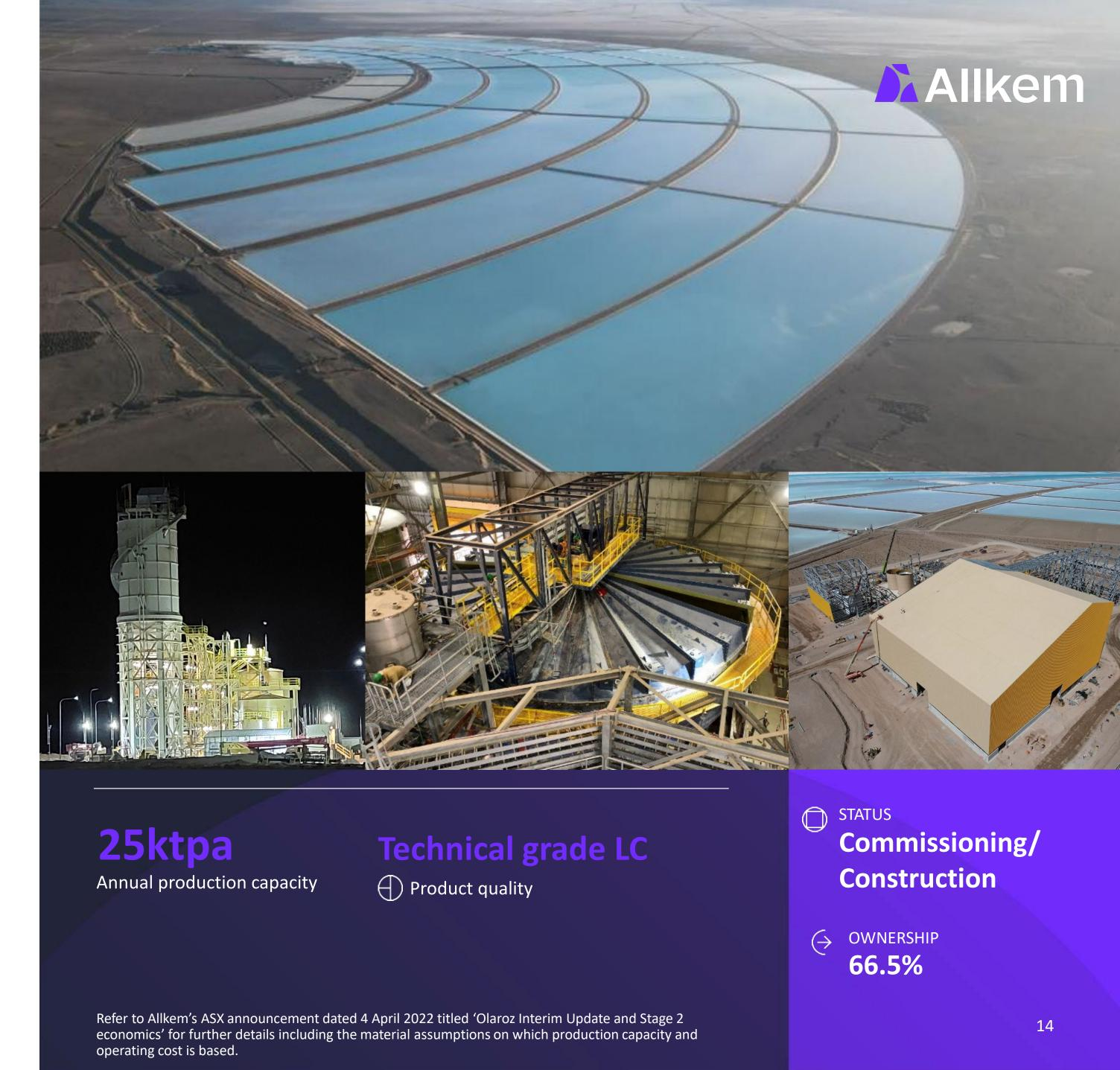
First production achieved

Status update

- Wet lithium carbonate cake produced at the filter presses in July
- Focus on completing commissioning process by progressively increasing production volumes and product quality over a 12-18 month ramp up period

Resource Update

- Resource increased 27% to 20.7Mt LCE
- 27Mt LCE Resource when combined with Cauchari which supports further potential expansion



Naraha

Battery grade hydroxide as part of product diversification strategy

Status update

- First production achieved in late October 2022
- 1,345 tonnes of hydroxide sold in FY23
- Ramp up activities progressing using Olaroz technical grade lithium carbonate as feedstock
- Demonstrated production capability at full nameplate capacity
- Battery grade qualification commenced with customers in July
- Qualification process with customers ranging from 6 to 12 months



10ktpa

Annual production capacity

Battery grade lithium hydroxide

Product quality

Technical grade lithium carbonate

Feedstock from Olaroz


- LOCATIONNaraha, Japan
- Commissioning/
 Ramp up

Sal de Vida

Tier 1 brine operation under construction

Status update

- The first two strings of evaporation ponds reached ~98% completion by year end
- First 9 ponds filled with brine and all ponds have been lined
- Carbonation plant construction is now underway
- Stage 2 development to occur sequentially
- A green, sustainability linked loan for US\$130M was agreed and signed with the IFC in July. Discussions continue to increase the loan by US\$50m to US\$180m
- Allkem continues to evaluate the development schedule and will advise of any changes once the work has been completed



15ktpa²

Production Capacity

30ktpa

Production Capacity

Refer to Allkem's ASX announcement dated 4 April 2022 titled 'Sal de Vida capacity increased to 45ktpa in two stage' for further details including the material assumptions underpinning production capacity.

6.85 Mt LCE² **Brine Resource Estimate**

1.74 Mt LCE² Brine Reserve Estimate

40 years

Project Life

- 1. Permitting for expansion from 11.4ktpa to 15ktpa approved
- 2. Refer to Appendix for Resource & Reserves Table and "Sal de Vida capacity increased to 45ktpa in two stages' released on 4 April 2022.

- **Stage 1 Construction**
- PRODUCT **Lithium Carbonate**
- OWNERSHIP 100%

James Bay

Developing a competitive hard-rock operation utilising renewable energy and Mt Cattlin expertise

Status update

- Resource extension drilling program was completed, identifying a new high-grade zone
- Resource increased 173% to 110.2 Mt @ 1.30% Li2O
- New drilling program planned to further test extensions to the west, east and at depth
- Detailed engineering is 72.5% complete and the process plant engineering is at 81%. Procurement for long lead items continues
- Hydro-Quebec installed 8MW power line to site
- Federal approval for ESIA obtained in January 2023
- Final consultations related to provincial approval (COMEX) and IBA are advancing



321ktpa

Annual production capacity

1. Average selling price of 5.6% spodumene concentrate US\$1,001/t

Refer to Allkem's ASX announcement dated 21 December 2021 titled 'James Bay Feasibility Study Results' for further details including the material assumptions on which production capacity is based.

110.2Mt at 1.3% Li₂O²
Mineral Resource Estimate

37.2Mt at 1.3% Li₂O²

Ore Reserve

19 years

Project Life

- 1. Based on average selling price of 5.6% spodumene concentrate US\$1,000/t
- 2. Refer to Appendix for Resource & Reserves Table

LOCATIONQuebec, Canada

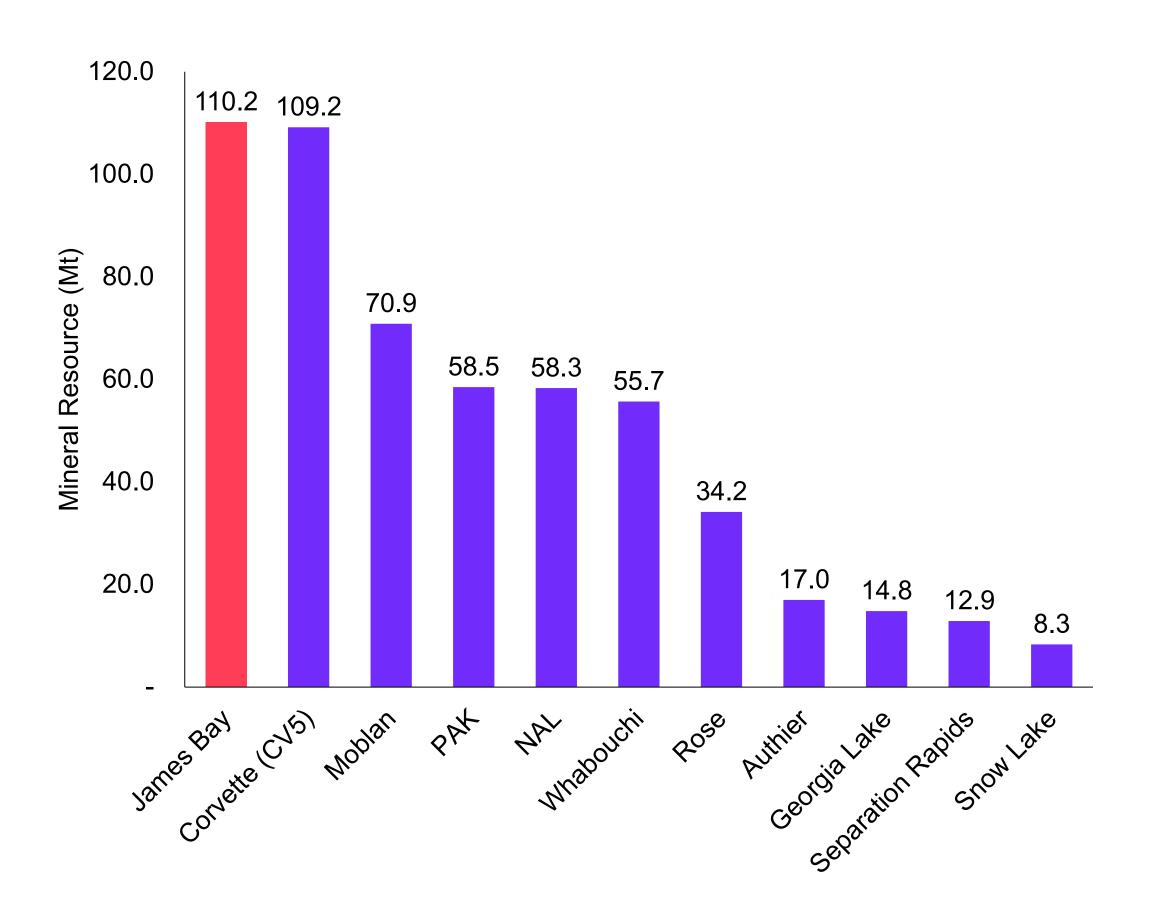
- Design / Permitting
- PRODUCTSpodumeneconcentrate

James Bay resource upgraded to 110 million tonnes

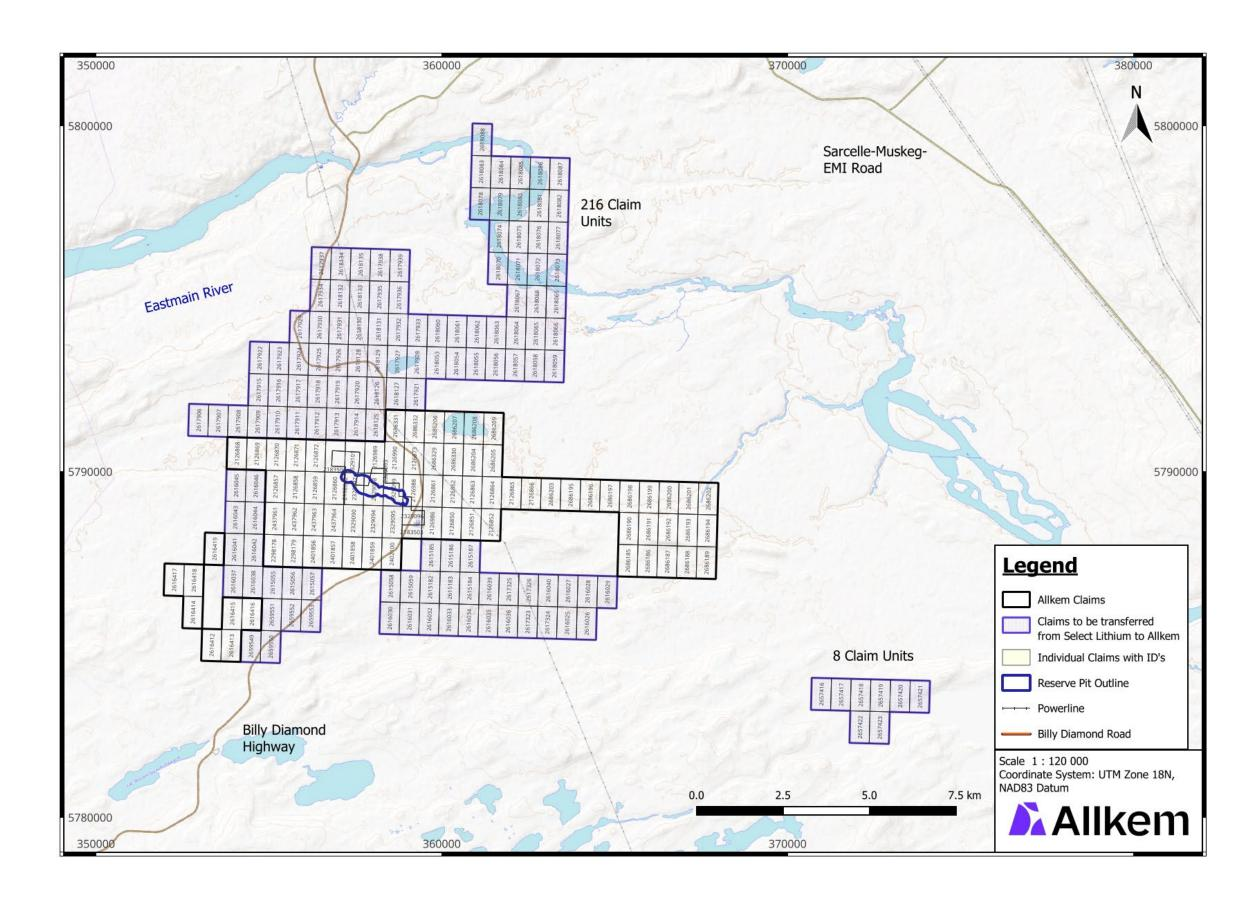


Expanded tenement position will allow for further exploration along strike and at depth

Canadian spodumene Mineral Resources (Mt)¹



Total James Bay mining titles now cover 11,130 Ha in 223 claims



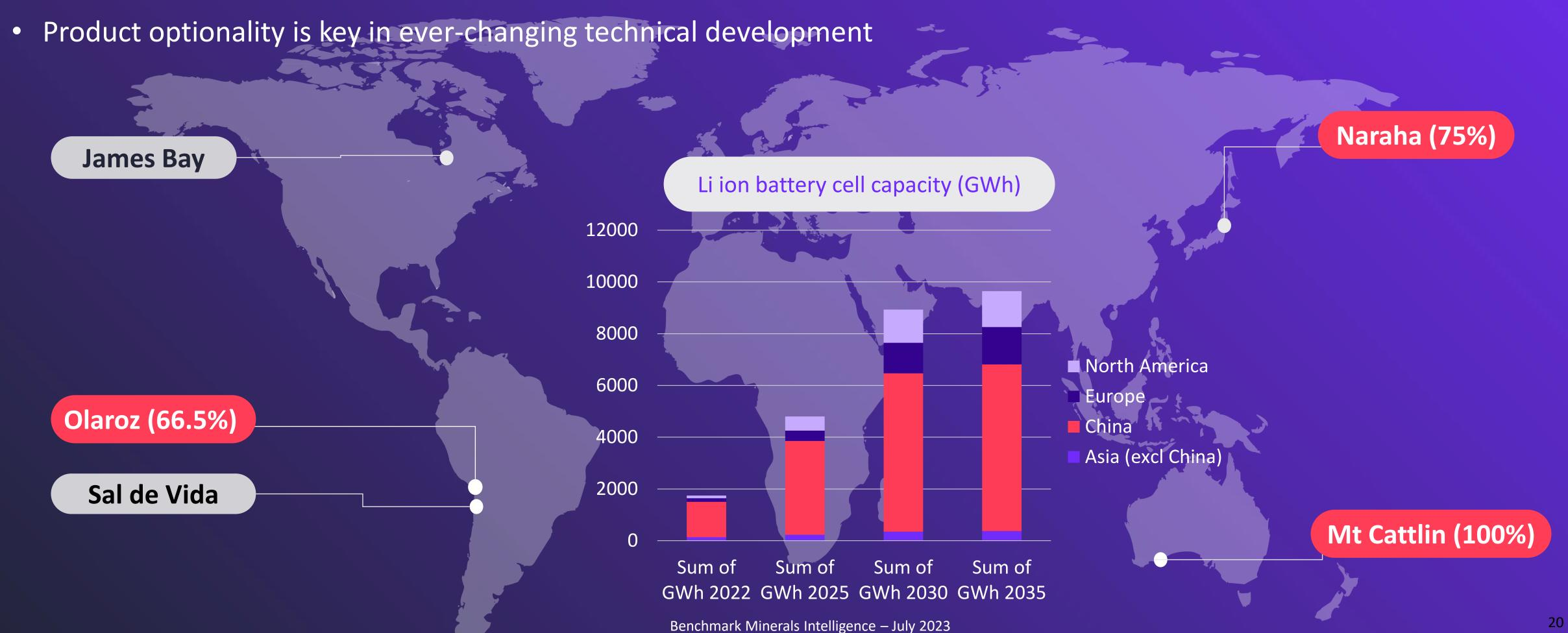
1. See Appendix for supporting information



Major Global Lithium Chemicals Producer

Allkem is uniquely positioned to capture global growth by offering scale and optionality

- EV supply chain will be across Asia, Europe and North America
- Localisation of battery materials becoming strategic
- ESG-accredited lithium producers will capture a premium



Allkem and Livent to Create a Leading Global Integrated Lithium Chemicals Producer Accelerates Allkem's established strategy of downstream integration



Business-Critical Scale

Value-Adding Vertical Integration

Accelerated Growth

- ✓ Immediate increase in operating and commercial scale
- ✓ Delivers AKE downstream strategy
- ✓ Faster and lower risk growth
- Expected significant, tangible synergies
- ✓ Broad and reliable Americasbased product offering
- **✓** Best-in-class ESG practices

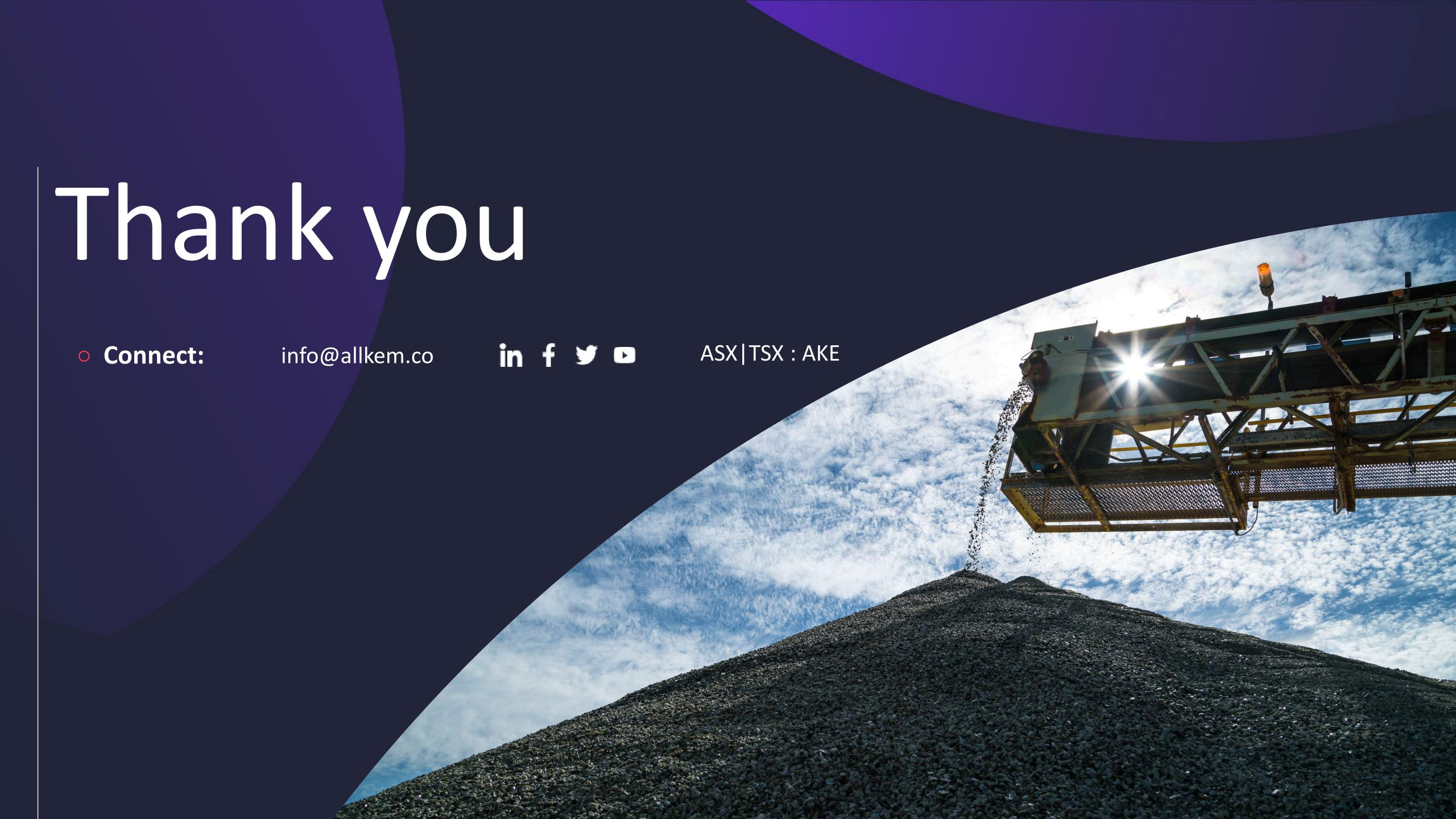
Transaction update

- "New TopCo" has filed with the U.S. SEC a preliminary registration statement on Form S-4
- Preparation of AKE's Scheme Booklet is in progress which will include the Independent Experts report opining on whether the scheme is in the best interest of Allkem shareholders
- Currently preparing SK1300 technical reports as part of the merger and scheme documentation process which will include updates on each project including capex, opex, schedule and economics
- Antitrust/competition and investment screening/foreign investment regime notifications and applications or draft filings (as applicable) have now been lodged in all required jurisdictions
- Allkem shareholder meeting to vote on merger is expected to occur later in the year

Combining Skillsets to Deliver Integrated Growth Strategy

	Conventional Brine Extraction	DLE-Based Extraction	Hard Rock Mining	Battery Grade Production	Chemical Processing	Specialty Lithium Products
Allkem	✓		✓	✓	✓	
Livent		✓		✓	✓	✓
Combined	√		✓	✓	✓	✓







Notes to slides



- dmt is dry metric tonnes
- ktpa is thousands of tonnes per annum
- NCI is non-controlling interest
- YoY year-on-year
- tpa tonnes per annum

Notes:

- EBITDAIX is 'Earnings before interest, taxes, depreciation, amortisation, impairment, gains on financial instruments, foreign currency (losses)/gains, merger and acquisition costs, non-cash business combination adjustments, and share of associate losses'
- EBITDAIX is a non-audited, non-IFRS measure
- NPAT is 'Net profit after tax'
- Allkem reports price as Olaroz FOB (Free On Board) which excludes insurance and freight charges included in CIF (Cost, Insurance, Freight) pricing. Therefore, the Company's reported prices are net of freight (shipping), insurance and sales commission, unless otherwise specified.
- Consolidated results include Galaxy Resources Ltd performance for the period from acquisition date (25 August 2021)

Canadian spodumene mineral resources supporting information



References

Based on latest available NI 43-101, JORC or equivalent regulatory body disclosure

Project / Asset	Location	Ownership	Source	Date	Mineral Resource (MT)	Grade (% Li2O)
James Bay	Quebec	Allkem (100%)	ASX Announcement - James Bay Mineral Resource increased by 173% to 110.2 million tonnes	11-Aug-23	110.2	1.30%
Corvette (CV5)	Quebec	Patriot Battery Metals (100%)	ASX Announcement - Patriot Announces the Largest Lithium Pegmatite Resource in the Americas at CV5	30-Jul-23	109.2	1.42%
Moblan	Quebec	Sayona (60%), SOQUEM (40%)	ASX Announcement - Moblan Boosted by Significant Increase in Lithium Resource	17-Apr-23	70.9	1.15%
NAL	Quebec	Sayona (75%), Piedmont (25%)	ASX Announcement - DFS Confirms NAL Value with A\$2.2bn NPV	14-Apr-23	58.3	1.23%
Authier	Quebec	Sayona (75%), Piedmont (25%)	ASX Announcement - DFS Confirms NAL Value with A\$2.2bn NPV	14-Apr-23	17.0	1.00%
Whabouchi	Quebec	Livent (50%), IQ (50%)	Updated Mineral Resource Estimate disclosed in accordance with NI 43-101 Standard of Disclosure for Mineral Projects. Based on drilling database effective of January 25, 2019. Released to market as part of Allkem and Livent merger presentation (dated 10 May as per Allkem ASX Announcement)	10-May-23	55.7	1.40%
Rose	Quebec	Critical Elements (100%)	Rose Lithium-Tantalum Project Feasibility Study NI 43-101 Technical Report	26-Jul-22	34.2	0.90%
Separation Rapids	Ontario	Avalon Advanced Materials (80%), Sibel (20%)	lco TSX Announcement - Avalon announces a substantive 20% increase in deposit size at its flagship Separation Rapids joint-venture lithium project (Ni 43-101 compliant)	10-Aug-23	12.9	1.36%
PAK	Ontario	Frontier Lithium (100%)	NI 43-101 Technical Report Mineral Resource Estimate for the PAK Lithium Project	8-May-23	58.5	1.47%
Georgia Lake	Ontario	Rock Tech (100%)	NI 43-101 Georgia Lake Lithium Project Pre-Feasibility Study	1-Oct-22	14.8	0.91%
Snow Lake	Manitoba	Snow Lake (100%)	Initial Assessment of the Snow Lake Lithium Project, Manitoba	12-Jul-23	8.3	1.09%

Mt Cattlin

Resource and Reserve Estimates



Resource Estimate

Mt Cattlin Global Mineral Resource at 30 June 2023, depleted for mining

Category		Tonnage	Grade	Grade	Contained Metal	Contained metal
		Mt	% Li2O	ppm Ta2O5	('000) t Li2O	lbs Ta2O5
Measured	In-situ	0.2	1.0%	172	2,000	75,000
Indicated	In-situ	8.8	1.4%	165	121,000	3,197,000
	Stockpiles	1.8	0.8%	95	13,000	396,000
Inferred	In-situ	1.3	1.3%	181	17,000	518,000
Total		12.1	1.3%	167	153,000	4,187

Notes: Global Insitu Mineral Resource as at 30 June, 2023. COG 0.3% lithia. Depleted for mining 1.2Mt @1.2% lithia January-June, 2023

Mt Cattlin Mineral Resource at 30 June 2023, depleted for mining, within a RPEEE shell USD 1,500

Classification	Location	Ore Tonnes (Mt)	Grade Li ₂ O (%)		Contained Metal ('000)	
					t Li ₂ O)	lbs Ta ₂ O ₅
Measured	In-situ	0.2	1.0	171	2	44
Indicated	In-situ	7.2	1.4	147	98	2,221
Indicated	Stockpiles	1.8	0.8	95	13	396
Inferred	In-situ	0.2	1.1	133	2	48
Total Mineral R	Resource	9.4	1.2	137	115	2,700

Notes: RPEEE optimisations were conducted on a 0.4% Li₂O cut-ff grade and are reported above a marginal cut-off grade of 0.3% Li₂O. Estimates have been rounded to a maximum of two significant figures, thus sum of columns may not equal

Mt Cattlin Mineral Resources 30 June 2023, depleted for mining, exclusive of Ore Reserves

Classification	Location	Ore Tonnes (Mt)	Grade Li ₂ O (%)			Contained Metal ('000) lbs Ta ₂ O ₅
Measured	In-situ	0.1	1.0	179	1.0	39
Indicated	In-situ	3.2	1.4	201	44.8	1417
Inferred	In-situ	0.6	1.1	207	6.6	273
Total Mineral R	esource	3.9	1.3	201	52.4	1,700

Notes: Mineral Resources, exclusive of Ore Reserves are reported above a marginal cut-off grade of 0.3 % Li₂O. Estimates have been rounded to a maximum of two significant figures, thus sum of columns may not equal.

Reserve Estimate

Classification	Location	Ore Tonnes (Mt)	Grade Li ₂ O (%)	Grade Ta ₂ O ₅ (ppm)	Contained Metal ('000) t Li ₂ O)	
Proved	In-situ	0.2	0.9	120	1	45,000
Probable	In-situ	5.2	1.3	130	69	1,500,000
	Stockpiles	1.8	0.8	95	13	396,000
Total		7.1	1.2	120	84	1,900,000

Notes: Ore Reserves mine designs were conducted on a 0.4% Li2O cut-ff grade and Ore Reserves are reported above a marginal cut-off grade of 0.3 % Li2O. Estimates have been rounded to a maximum of two significant figures, thus sum of columns may not equal.

Olaroz and Cauchari

Resource Estimates



Olaroz

Category	Brine volume	Average Li	In Situ Li	Li ₂ CO ₃ Equivalent
	m ³	mg/l	('000) tonnes	('000) tonnes
Measured	2.15 x 10 ⁹	657	1,420	7,550
Indicated	2.20 x 10 ⁹	612	1,340	7,130
Measured & Indicated	4.35 x 10 ⁹	634	2,760	14,680
<u>Inferred</u>	1.86 x 10 ⁹	604	1,125	5,970
Total	6.21 x 10 ⁹	625	3,885	20,650

Cauchari

Classification	Tonnes LCE
Measured	1,850,000
Indicated	2,950,000
Measured & Indicated	4,800,000
Inferred	1,500,000
Total	6,300,000

Sal de Vida

Resource Estimate and Reserve



Resource Estimate

Category	Brine volume (m³)	Average Li (mg/l)	In Situ Li(t)	Li ₂ CO ₃ Equivalent
Measured	6.17 x 10 ⁸	757	467,235	2,487,000
Indicated	8.87×10^8	793	703,201	3,743,000
Measured & Indicated	1.5 x 10 ⁹	775	1,170,437	6,230,000
Inferred	2.1×10^8	563	116,668	621,000
Total	1.7 x 10 ⁹	752	1,287,105	6,851,000

Note: Cut-off grade: 500 mg/L lithium. The reader is cautioned that mineral resources are not mineral reserves and do not have demonstrated economic viability. Values are inclusive of Reserve estimates, and not "in addition to".

Reserve Estimate

Category	Time Period (years)	Li Total Mass (t)	Li ₂ CO ₃ Equivalent
Proven	1-8	50,725	270,000
Probable	7-40	276,193	1,470,118
Total	40	326,919	1,740,199

Note: Assumes 500 mg/L Li cut-off, 70% Li process recovery

James Bay

Resource Estimate and Ore Reserve



Mineral Resource Estimate

Category	Tonnage	Grade	Contained Metal
	Mt	% Li2O	('000) t Li ₂ O
Measured	-	-	-
Indicated	54.3	1.30	706
Measured + Indicated	54.3	1.30	706
Inferred	55.9	1.29	724
Total Mineral Resource	110.2	1.30	1,430

Note:

- The Mineral Resource Estimate has been reported within a conceptual pit shell at a cut-off grade of 0.50% Li₂O
- The Mineral Resources are Inclusive of Ore Reserves.
- The conceptual pit shell used to constrain the MRE has been defined using a spodumene concentrate price of USD1,500 per tonne, an exchange rate of CAD:USD of 1.33, a total ore-based cost of CAD33.92 per tonne, a mining cost of CAD4.82 per tonne, a concentrate transport cost of CAD86.16 per tonne, and a metallurgical recovery of 70.1%.
- The statements of Mineral Resources conform to the Australasian Code for Reporting of Exploration Results, Mineral Resources and Ore Reserves (the JORC Code) 2012 edition.
- Mineral Resources are not Mineral Reserves, as they do not demonstrate economic viability.
- The Competent Persons are not aware of any problem related to the environment, permits or mining titles, or related to legal, fiscal, socio-political, commercial issues, or any other relevant factor that could have a significant impact on this MRE.
- The number of tonnes has been rounded to the nearest 100,000 tonnes, with any discrepancies observed in the totals due to rounding effects.
- All tonnages reported are dry metric tonnes.

Ore Reserve

Category	Ore tonnage (k dmt)	Lithium grade (%Li ₂ O)	Contained Metal ('000) t Li ₂ O
Proven	0	0	0
Probable	37,207	1.30	483.7
Proven + Probable	37,207	1.30	483.7

- 1. Effective date of the estimate is December 2021;
- 2. Mineral Reserves are estimated using the following long-term metal prices (Li₂O Conc = 950 USD/t Li₂O at 6.0% Li₂O) and an exchange rate of CAD/US\$ 1.33;
- 3. A minimum mining width of 5 m was used;
- 4. Cut-off grade of 0.62% Li₂O;
- 5. Bulk density of ore is variable, outlined in the geological block model and average 2.7 g/t;
- 6. The average strip ratio is 3.54:1;
- 7. The average mining dilution factor is 3.0% at 0.38% Li₂O.

Competent Person statements

Olaroz

Any information in this announcement that relates to Olaroz Project Mineral Resources is extracted from the report entitled "Olaroz Resource increase 27% to 20.7Mt" released on 27 March 2023 which is available to view on www.allkem.co and www.asx.com.au. The Company confirms that it is not aware of any new information or data that materially affects the information included in the original market announcements and that all material assumptions and technical parameters underpinning the Mineral Resources estimates in the relevant market announcement continue to apply and have not materially changed. The Company confirms that the form and context in which the Competent Person's findings are presented have not been materially modified from the original market announcement.

Technical information relating to the Company's Olaroz project contained in this release is derived from, and in some instances is an extract from, the report entitled "Olaroz Resource increase 27% to 20.7Mt" released on 27 March 2023 which is available to view on www.allkem.co and www.asx.com.au and the technical report entitled "Olaroz Resource Update March 2023" (Technical Report) which has been reviewed and approved by Murray Brooker (Hydrominex Geoscience Pty Ltd) as it relates to geology, drilling, sampling, exploration, QA/QC, mining methods and mineral resources and Mr Mike Gunn (Gunn Metals) as it relates to site infrastructure, capital cost, operating cost estimates, mining cost, financial modelling and economic analysis in accordance with National Instrument 43-101 — Standards for Disclosure for Mineral Projects. The Technical Report is available for review under the Company's profile on SEDAR at www.sedar.com.

Cauchari

Any information in this release that relates to Cauchari Project Mineral Resources and Ore Reserves is extracted from the release entitled "Cauchari JORC Resource increases to 4.8 million tonnes Measured + Indicated and 1.5 million tonnes Inferred LCE" released on 7 March 2019 which is available to view on www.allkem.co and www.asx.com.au. The Company confirms that it is not aware of any new information or data that materially affects the information included in the original market announcements and that all material assumptions and technical parameters underpinning the Mineral Resource and Ore Reserve estimates in the relevant market announcement continue to apply and have not materially changed. The Company confirms that the form and context in which the Competent Person's findings are presented have not been materially modified from the original market announcement.

Sal de Vida

Any information in this announcement that relates to Sal de Vida Project Exploration Results, Mineral Resources & Ore Reserves is extracted from the report entitled "Sal de Vida capacity increased to 45ktpa in two stages" released on 4 April 2022 which is available to view on www.allkem.co and www.asx.com.au. The Company confirms that it is not aware of any new information or data that materially affects the information included in the original market announcements and that all material assumptions and technical parameters underpinning the Mineral Resources and Ore Reserves estimates in the relevant market announcement continue to apply and have not materially changed. The Company confirms that the form and context in which the Competent Person's findings are presented have not been materially modified from the original market announcement.

Any information in this announcement relating to Sal de Vida scientific or technical information, production targets or forecast financial information derived from a production target is extracted from the ASX Announcement entitled "Sal de Vida capacity increased to 45ktpa in two stages" released on 4 April 2022 which is available to view on www.allkem.co and www.asx.com.au. The Company confirms that all the material assumptions underpinning the scientific or technical information, production targets or the forecast financial information derived from a production target in the original market announcement continue to apply and have not materially changed.

Mt Cattlin

Any information in this announcement that relates to Mt Cattlin's Mineral Resources and Reserves is extracted from the report entitled "Mt Cattlin Annual Ore Resource and Reserve update at 30 June, 2023" released on 1 August 2023 which is available to view on www.allkem.co and www.asx.com.au. The Company confirms that it is not aware of any new information or data that materially affects the information included in the original market announcements and that all material assumptions and technical parameters underpinning the Mineral Resources estimates in the relevant market announcement continue to apply and have not materially changed. The Company confirms that the form and context in which the Competent Person's findings are presented have not been materially modified from the original market announcement.

Technical information relating to the Company's Mt Cattlin project contained in this release is derived from, and in some instances is an extract from, the technical report entitled "Mt Cattlin Stage 4 Expansion Project" (Technical Report) which has been reviewed and approved by Albert Thamm, F.Aus.IMM (who is an employee of Galaxy Resources Pty. Ltd) as it relates to geology, drilling, sampling, exploration, QA/QC and mineral resources and Daniel Donald F.Aus.IMM (an employee of Entech Pty Ltd) as it relates to mining methods, Ore Reserves, site infrastructure, capital cost, operating cost estimates, mining cost, financial modelling and economic analysis in accordance with National Instrument 43-101 – Standards for Disclosure for Mineral Projects. The Technical Report will be available for review under the Company's profile on SEDAR at www.sedar.com.

James Bay

Any information in this announcement that relates to James Bay Mineral Resources & Ore Reserves is extracted from the report entitled "James Bay resource increased by 173% to 110Mt" released on 11 August 2023 which is available to view on www.allkem.co and www.asx.com.au. The Company confirms that it is not aware of any new information or data that materially affects the information included in the original market announcements and that all material assumptions and technical parameters underpinning the Mineral Resources and Ore Reserves estimates in the relevant market announcement continue to apply and have not materially changed. The Company confirms that the form and context in which the Competent Person's findings are presented have not been materially modified from the original market announcement.

Technical information relating to the Company's James Bay project contained in this release is derived from, and in some instances is an extract from, the technical report entitled "NI 43-101 Technical Report Feasibility Study James Bay Lithium Project, Québec, Canada" released on January 11th, 2022 (Technical Report) which has been reviewed and approved by James Purchase, P.Geo, MAusIMM (CP) (who is an employee of Galaxy Lithium (Canada) Inc.) as it relates to geology, drilling, sampling, exploration, QA/QC and mineral resources in accordance with National Instrument 43-101 – Standards for Disclosure for Mineral Projects. The Technical Report will be available for review under the Company's profile on SEDAR at www.sedar.com.

