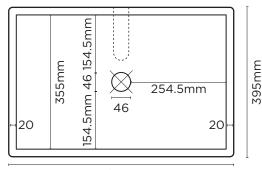




Box

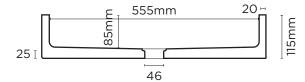
Add form and shape to your aesthetic and pastel to your palette. The structured form sits beautifully on surface tops throughout your home.

PLAN VIEW



595mm

SECTION VIEW



SPECIFICATIONS

MATERIAL UHP Concrete
FINISH Matte / Low Sheen
WEIGHT 17.25kg (38lbs)

DIMENSIONS L595mm x W395mm x H115mm (L23.43in x W15.55in x H4.53in)

BOWL CAPACITY 17.8L (4.7gal)

TAP HOLE N/A

OVERFLOW N/A

AVAILABLE

WASTE RQD 32mm or 40mm Standard

(not provided by Nood)

WARRANTY 24 months
WASTE HOLE SIZE 46mm (1.8in)
WALL THICKNESS 20mm

OPTIONS Surface Mount / Wall Hung /

Stand

WALL HANG RQD Mount before tiling - to timber

frame or masonry wall.

All dimensions are estimate. We suggest waiting until receiving Nood basins before cutting holes in cabinetry items. Colours of concrete may vary slightly.

WALL HUNG BRACKET



8mm aluminium powdercoated. Bracket, fixings, adhesive provided with each wall hung basin purchased.

L350mm x W505mm x H100mm (L13.7in x W19.8in x H3.9in)

THICKNESS

Wall Hang Bracket: 8mm (0.3in) L Bracket: 3mm (0.1in)

WEIGH1

Wall Hang Bracket: 4kg (8.82lbs) L Bracket: <250g (0.5lbs)

INSTALLATION

Timber Wall: tiny.cc/udkhlz Masonry Wall: tiny.cc/0gkhlz

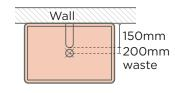
Basin to be mounted after tiling

AVAILABLE COLOURS

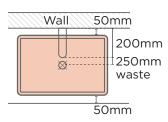


SUGGESTED TAP / FAUCET POSITION & LENGTH

WALL HUNG BASIN



SURFACE MOUNTED BASIN



INSTALL HEIGHT

