

DO THE PUYALLUP!

WASHINGTON STATE PHOTOGRAPHERS EXHIBITION PREMIUM LIST



DIRECTOR IN CHARGE

SUPERINTENDENT

Candace Blancher

Eric Bastin

fairphotosalon@comcast.net

COMPETITIVE EXHIBITS OFFICE

Washington State Fair

Hours: Mon.-Fri., 8 am - 4:30 pm

Phone: (253) 841-5074

Email: CompExhibits@thefair.com











2019 WASHINGTON STATE PHOTOGRAPHERS EXHIBITION CALENDAR

ONLINE ENTRY REGISTRATION:

OPENS MON. APRIL 22 CLOSES 10 PM, SAT. JULY 27

BRING OR MAIL ENTRIES* BY:

MONDAY, JULY 29, 3PM

*See page 5 for instructions.

SUN	MON	TUE	WED	THU	FRI	SAT
AUG. 25	AUG. 26	AUG. 27	AUG. 28	AUG. 29	AUG. 30	AUG. 31
					OPENING DAY OF FAIR Results will be posted online.	
SEPT. 1	SEPT. 2	SEPT. 3	SEPT. 4	SEPT. 5	SEPT. 6	SEPT. 7
		FAIR CLOSED	FAIR CLOSED			
SEPT. 8	SEPT. 9	SEPT. 10	SEPT. 11	SEPT. 12	SEPT. 13	SEPT. 14
Special Event: Walk with the Judges, 11am- 1pm		FAIR CLOSED				
SEPT. 15	SEPT. 16	SEPT. 17	SEPT. 18	SEPT. 19	SEPT. 20	SEPT. 21
		FAIR CLOSED				
SEPT. 22	SEPT. 23	SEPT. 24	SEPT. 25	SEPT. 26	SEPT. 27	SEPT. 28
LAST DAY OF FAIR					Prints may be picked up from the Photo Salon from 10am-4 pm	
SEPT. 29	SEPT. 30	OCT. 1	OCT. 2	OCT. 3	OCT. 4	OCT. 5
	Prints may be picked up from the Photo Salon from 9am-4 pm	Prints may be picked up from the Photo Salon from 9am-4 pm				



AUG. 30 – SEPT. 22, 2019 (CLOSED TUESDAYS & SEPT. 4)

By submitting an entry into the Fair, exhibitors agree to abide by all rules, regulations and entry requirements of the Fair and of the department(s) to which they are submitting their entries. It is important that exhibitors read and be familiar with the rules in this book, as well as:

Washington State Fair Departmental Exhibitors Rules and Regulations

Vehicle Unloading Procedures: Vehicle Unloading Procedures

Washington State Fair map: Washington State Fair map

You may not find it necessary to print this entire Premium List. While we ask that you **read and be familiar with** the information in the Premium List prior to entry, please feel free to print just the **pages you need**.

Online Entry Registration Instructions

Read below, then register entry information online <u>before</u> bringing items to Fair.

www.thefair.com

- Read the complete rules, department and division descriptions, and entry information in this Premium List BEFORE going to online entry registration.
- Then go to the <u>ONLINE ENTRY REGISTRATION</u> page (available starting April 22)
- At TOP RIGHT of screen, click <u>Sign In</u>. At <u>Type</u> choose <u>Exhibitor</u>
 - Register using your First Name and Last Name and create a password (write your password down or make sure it is something you will remember for future use.) Fill in requested information. Click **Continue**.
- Click **Create Entries**. For each entry:
 - Select the **Department:** *Washington State Photographers Exhibition*
 - Select the **Division**: <u>WA Photographers Pictorial Prints</u>
 - Select a <u>Class</u> which is also your <u>Print Number</u>.
 ex.: <u>class 01 = Print One (1)</u>, <u>class 02 = Print Two (2)</u>
 *NOTE: You may enter up to four (4) prints per division.

Fill in all requested information for the class(es) you are entering.

ex.: **Title*:** Morning Serenity

<u>Description:</u> Mt. Rainier at sunrise, pink clouds *NOTE: Titles will appear in the exhibit EXACTLY as entered; please type carefully!

- Choose a **Division** ex.: Around Washington (WA)
- When you have completed entering all your information, click <u>Continue</u> and follow the instructions to check out.
- Fill in "yes" at the statement to agree to all the terms and conditions of entry as defined in this prospectus.
- · Click Submit.
- Please print and bring a copy of your online entry summary/receipt with your photos when you bring them to the Fair.
- Please contact us with any questions regarding online entry registration:

253-841-5074, CompExhibits@thefair.com

12TH ANNUAL WASHINGTON STATE PHOTOGRAPHERS EXHIBITION

AUG. 30 - SEPT. 22, 2019

Photo Salon Washington State Fair , Puyallup, WA

PURPOSE

This exhibition is to showcase exclusively the work of Washington state photographers.

CONDITIONS OF ENTRY

This exhibition is open to Washington state residents.

Photographers may enter this exhibition **and** the Northwest International Exhibition of Photography, **but they may NOT enter the same images in both exhibitions.** If the same image is entered by one photographer into both competitions, this will result in the disqualification of that image from both competitions.

Images previously accepted for exhibition at the Washington State Fair are not eligible for entry again.

Exhibitors must be at least 16 - years - old with the exception of our youth division, open to those under 16 -years - old.

An entry may not be accepted when the sponsoring organization or its agent, in its reasonable discretion, has deemed that entry inappropriate for display.

Original Image Statement: Prints submitted by exhibitors for the Washington State Photographers Exhibition must be the work of the photographer who submits those prints. Entries must originate as photographs (image-captures of object via light sensitivity) made by the exhibitor on photographic emulsion, or acquired digitally. All images must be original and may not incorporate elements produced by anyone else. By virtue of submitting an entry, the exhibitor certifies the work as his/her own and permits the sponsors to reproduce all or part of the entered material free of charge for publication and/or display in media related to the Exhibition. Any modification of the original image must be made by the exhibitor.

Exhibitors must own the copyright of all images used in any submitted print. The Exhibition assumes no liability for any misuse of copyright by the exhibitor. Images produced from materials copyrighted by persons other than the maker are unacceptable.

All final work must be on photographic paper or electronic print material.

Submission of an entry signifies acceptance of and compliance with all conditions of entry by an entrant.

DIVISIONS

Please select one of the twelve divisions for each print for competition. If no division is designated on an entry, it will automatically be judged in the General (G) division.

- Scenic and Landscape (SL) requires natural unaltered photos
- People/Children(P)
- Places and Travel (PT) requires unaltered photos taken outside of Washington State
- Nature and Animals (NA) may include anything from pets to zoo animals to wildlife in their natural habitat.
- Around Washington (WA) images depicting the beauty and uniqueness of Washington State
- Carnivals and Fairs (CF) images of fairs and carnivals not limited to the Washington State Fair
- Elements of Design (ED) Images utilizing color, shape, texture, space and form
- **General (G)** non-specific
- **Creative Photographic Art (CPA)** images in the fine art vein utilizing the creativity of the photographer, not necessarily depicting reality
- **Cell Phone Photography (CEP)** images must be captured with cell phone cameras. Subject matter non-specific.
- Selfies (S)
- Youth division (Y) this is a general division open to photographers 15 years and younger.

MOUNTING* & PRINT SIZES

MOUNTING: Although mounting is not required, it is highly recommended. Prints that are mounted must be submitted with lightweight flush mounting.

*See page 6 for information on correct mounting of prints.

Framed pictures will not be accepted. Remove any hangers from prints.

No prints will be accepted with name or title appearing on the front of the print.

PRINT SIZES: Prints (single image surface) may range from 8×10 inches up to, but not exceeding, 16×20 inches. Prints mounted on backing greater than 16×20 inches will be subject to disqualification.

IDENTIFICATION OF PRINTS

Please label the **BACK** of each print, in the **upper right-hand corner** with the following information:

- Your name and address (as submitted on your online entry)
- The class (print) number (01, 02, 03, or 04)
- The print title (as submitted on your online entry)

NUMBER OF ENTRIES

Each exhibitor may enter a maximum of four (4) prints per division.

ENTRY FEE

Entry fees must be paid online at the time of entry registration: \$2.00 per print.

WHEN TO ENTER

Entry registration must be submitted online by: Saturday, July 27, 10 pm (See page 5 for step-by-step instructions.)

Prints must be received at the Photo Salon by: Monday, July 29, 3 pm

MAIL OR HAND-DELIVER YOUR PRINTS

No prints will be accepted after 3 pm on Monday, July 29.

Early entry is highly encouraged to facilitate prompt handling.

MAIL print(s) with a copy of your online entry summary/receipt to:

> Washington State Photographers Exhibition Washington State Fair 110 9th Avenue SW Puyallup, WA 98371-6811

HAND DELIVER print(s), with a copy of your online entry summary/receipt to:

> Washington State Fair Administration Office 110 9th Avenue SW Puyallup, WA 98371-6811

Hand delivery accepted: Monday – Friday, 10 am – 4 pm, and until 3 pm. Monday, July 29.

Please provide a wrapper/envelope for your prints labeled with your name, to facilitate handling. Your prints will be returned in that wrapper/envelope.

RETURN / PICK UP PRINTS

NEW LOCATION IN 2019

Photo Salon will now be housed in the Mattress Firm Showplex Conference Rooms (formerly Hobby Hall).

When you register your entries online please indicate if you wish to claim your prints after The Fair. If you want them returned by mail there will be a \$10 shipping/handling fee. There is no additional fee if you wish to pick them up in person at the Photo Salon. If you do not wish to get your prints back, they will be destroyed.

PICK-UP DATES:

Friday	Sept. 27, 10 am – 4 pm
Monday	Sept. 30, 9 am – 4 pm
Tuesday	Oct. 1, 9 am – 4 pm

All prints, whether accepted or not, will be available for pickup ONLY on these dates and not before the Fair's completion.

UNCLAIMED PRINTS

The Fair relinquishes responsibility for unclaimed prints. If you are unable to pick up your prints during posted times, please call the Photo Salon (253) 841-5062 prior to close of business on Tuesday, Oct. 2, to make alternate arrangements. All unclaimed prints will be destroyed.

JUDGING

Prints will be privately judged by recognized photographers from throughout Washington State. Results are not scored and judges' decisions are final.

RESULTS/WEBSITE

Results will be posted following completion of the judging (by August 30) on the web site at www.thefair.com. Click on "Participate" at the top of the home page, click on "Exhibit Entries" and then "Washington State Photographers Exhibition - Results."

AWARDS

Rosettes will be awarded to one 1st, 2nd and 3rd place winner in each of the twelve divisions. Additional ribbons will be awarded for "Judge's Choice" (JC) and "Honorable Mention" (HM) winners. A daily "People's Choice" (PC) ribbon is also awarded and posted, as voted by Fair quests each of the 20 days of Fair.

DISPLAY

ONLY ONE SHOW WILL BE HELD from Aug. 30- Sept. 22. Because of space restrictions, accepted entries may be limited.

DISCLAIMER

All possible care will be taken to protect prints. However, responsibility cannot be assumed for lost or damaged entries. No responsibility will be assumed for entries unclaimed within the specified time period.

ACKNOWLEDGEMENT OF TERMS

The submission of entries implies acceptance of all conditions of entry for the Washington State Photographers Exhibition.

SPECIAL EVENT

WALK WITH THE JUDGES: Sunday, Sept. 8, 11 am - 1 pm. A representation of the judges will be on hand to talk with the public about the images in the gallery and to show and discuss what makes a good image in the "judges' eyes".

For additional **WASHINGTON STATE FAIR** information.

driving directions, concert lineup, etc.:

Website: www.thefair.com

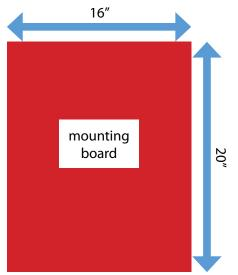
24-Hr. Hotline: 253-841-5045

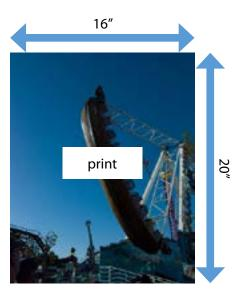
Flush Mounting Your Prints

For mounting prints please use regular picture mat board, no thicker than 1/8", such as that available at art and craft supply stores. Thick mounting board or foam core board is **NOT** acceptable.

Prints entered in our exhibition require **FLUSH MOUNTING**. Flush mounting means that the mounting board is the exact same size as the photographic print.

Example of CORRECT mounting:





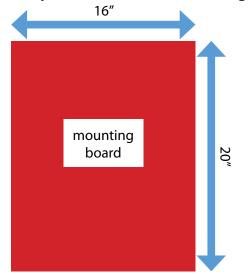


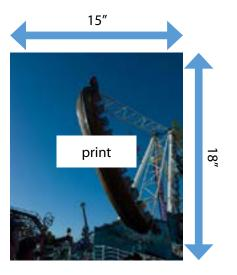
How CORRECT

Regardless of the size print that is entered, the mounting board and the print must be the same dimensions. So, if the print measures $8'' \times 11\%''$ it must be mounted on a board that measures $8'' \times 11\%''$.

Mounting must **not** exceed print dimensions and prints must **not** have an overlying mat.

Example of INCORRECT mounting that is NOT ACCEPTABLE:









The example above would be disqualified. The mount board is larger than the print and is not considered a "flush mount."