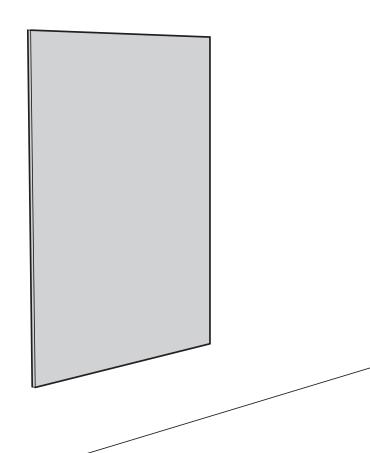
BuzziBack

INSTALLATION MANUAL



B


Note

Be sure wall surface is free of dirt, grease or any special paint finishes that could prevent the adhesive from adhering to wall surface.

Excluded



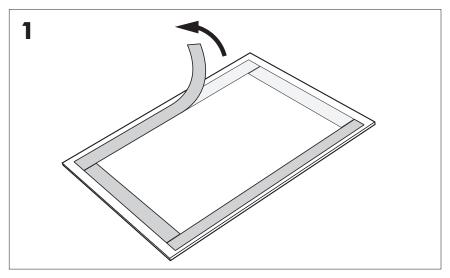
Included

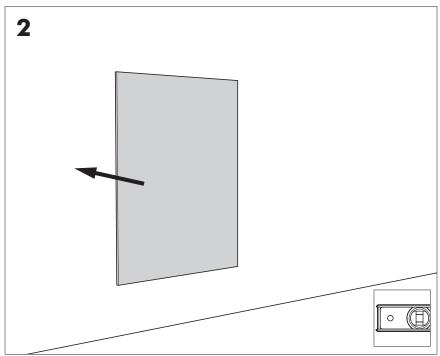


BuzziBack

1 PERS. 👺







BuzziSpace Group NV Italiëlei 8, 2000 Antwerp Belgium \$\textstyle{2} +32 (0)3 846 10 00

info@buzzi.space www.buzzi.space



Doc nr.: A-0000001808/02 Last update: 29/11/2023