

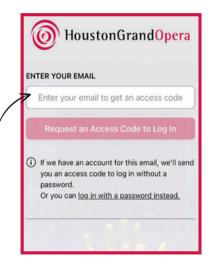
# **HOW TO: ACCESS YOUR DIGITAL TICKET WALLET**

On your mobile device, go to wallet.houstongrandopera.org

or scan the QR code ......

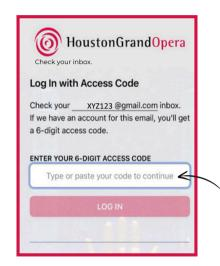






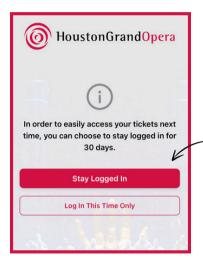
### ENTER YOUR USERNAME

(Use email address you used to purchase tickets. Must have a registered account to login)



#### **ENTER ACCESS CODE**

(Code will be sent to your email, or use password by clicking link to login with password instead)



#### TIP: STAY LOGGED IN

(Skip this step in the future by choosing to stay logged in)





Scroll to see your seat location, event information and revolving QR code.

## SCREENSHOTS AND PRINTOUTS ARE NOT ACCEPTED!

- Digital tickets use a revolving QR code for increased security
- The QR code will not appear until the date and time listed in your wallet (usually 48 hours prior to the event)
- When the QR code appears, your tickets is ready to be scanned at the performance venue

# Quick Troubleshooting Tips

- To the to the wallet, open a browser on your mobile device (ex. Safari, Google Chrome, etc.)
- Must use the same email address used to purchase on the HGO.org website
- Is you have previously logged in and things don't look as expected, refresh your page
- Your QR code will not display until 48 hours before the performance
- Still need help? Contact Customer Care at 713-228-6737 or email CustomerCare@HoustonGrandOpera.org

