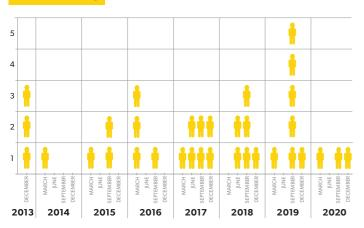
HOW ARE WE TRACKING?

RESULTS TO END OF DECEMBER 2020

FATALITIES



Fatality

+

fatalities in 2020

FISC ACTIVITY

1 258 certified contractors

1422

people we spoke to at events in 2020

2637

Safetree Facebook followers

•

3427

registered to get info from www.safetree.nz

*** 379**

worker competency certificates awarded 1119

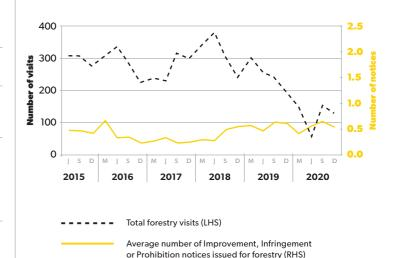
people involved in the Growing our Safety Culture project

176

contractors actively involved in seeking contractor certification



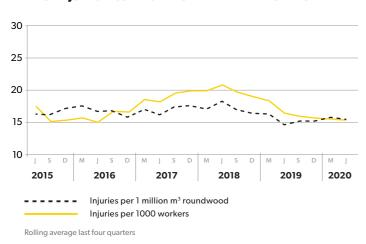
WORKSAFE VISITS AND NOTICES



RESULTS TO END OF JUNE 2020

INJURIES TO WORKERS

RATE OF INIURIES RESULTING IN MORE THAN A WEEK OFF WORK



TRENDS & ACTUAL INJURIES

INIURIES RESULTING IN MORE THAN A WEEK OFF WORK

injured in quarter

122 injured in year

TRENDS – CHANGE SINCE LAST QUARTER

-3.1%
fall in injuries per
1000 FTE workers

-1.7%
 fall per 1 million m³
 roundwood production

TRENDS – CHANGE SINCE LAST YEAR

-6.8%
fall in injuries per 1000 FTE workers

4.5%
fall per 1 million m³
roundwood production

HOW DO WE COMPARE

RATE OF INIURIES RESULTING IN MORE THAN A WEEK OFF WORK

