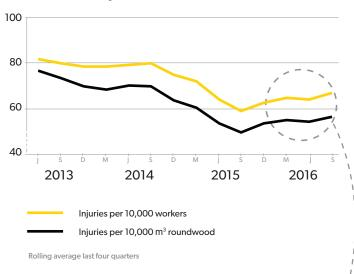
## **HOW ARE WE TRACKING?**

## **SEVERE INJURIES**

#### **RATES OF SEVERE INJURIES TO WORKERS**



### **44 SEVERELY INJURED IN LAST QUARTER**



rise in severe injuries per 10,000 workers +3.9%

rise in severe injuries per 10,000m<sup>3</sup> roundwood produced

### **165 SEVERELY INJURED IN LAST 4 QUARTERS**

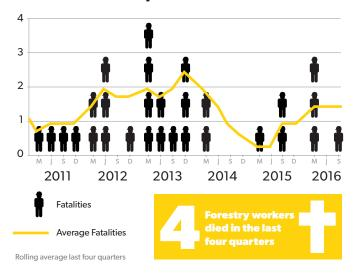


rise in severe injuries per 10,000 workers

rise in severe injuries per 10,000m<sup>3</sup> roundwood produced

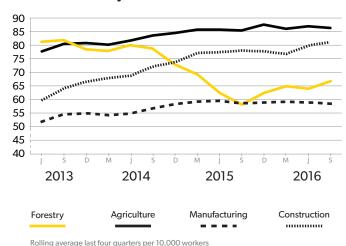
## **FATALITIES**

#### **WORKERS KILLED ON THE JOB**



## **HOW WE COMPARE**

#### **RATES OF SEVERE INJURIES**



## **FISC ACTIVITY**

forestry companies contributing to industry's IRIS data collection system

1447

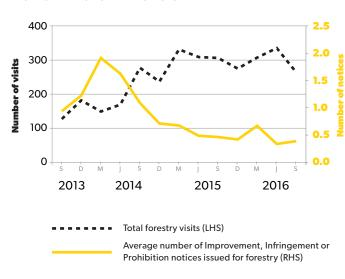
registered to get info from www.Safetree.nz

**69** 

Safetree Competency Certificates Awarded

## **OUTCOME OF WORKSAFE ACTIVITIES**

#### **FORESTRY VISITS AND NOTICES**



# WorkSafe has changed how it collates and presents its inspection data.

Note: The number of notices issues per visit is reducing, indicating an improving health and safety performance.