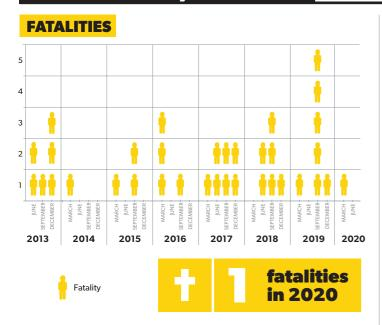
HOW ARE WE TRACKING?

RESULTS TO END OF JUNE 2020



FISC ACTIVITY

certified contractor

668

people we spoke to at events in 2020

2300

Safetree Facebook followers

G

3581

registered to get info from www.safetree.nz

355

worker competency certificates awarded

1106

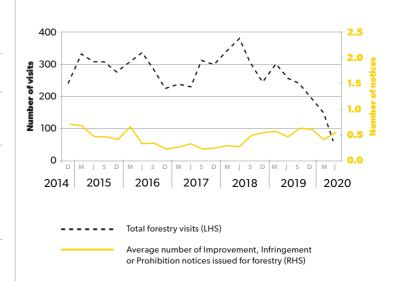
people involved in the Growing our Safety Culture project

159

contractors actively involved in seeking contractor certification



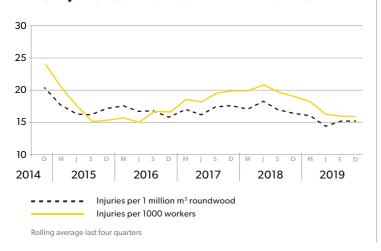
WORKSAFE VISITS AND NOTICES



RESULTS TO END OF DECEMBER 2019

INJURIES TO WORKERS

RATE OF INIURIES RESULTING IN MORE THAN A WEEK OFF WORK



TRENDS & ACTUAL INJURIES

INJURIES RESULTING IN MORE THAN A WEEK OFF WORK

injured in December 2019 quarter

injured in year to December 2019

TRENDS – CHANGE SINCE LAST QUARTER

2.2% fall in injuries per 1000 FTE workers

• 0.4%
fall per 1 million m³
roundwood production

TRENDS – CHANGE SINCE LAST YEAR

17.3%
fall in injuries per
1000 FTE workers

7.4%fall per 1 million m³
roundwood production

HOW DO WE COMPARE

RATE OF INIURIES RESULTING IN MORE THAN A WEEK OFF WORK

